### **EXHIBIT A - PROGRAM**



### **Cooper University Hospital**

Master Plan - Tower A Camden, NJ

#### **SPACE PROGRAM REPORT**

PROJECT #6580 July 11, 2023



			_	
Da	anautm ant		Proposed	
De	partment		DGSF	Comments
1 IN	PATIENT / CLINICAL CARE			
2	INPATIENT UNITS			
3	MED/SURG UNIT (25 BEDS)		22,300	Multiple floors
4	WOMEN & INFANT			
5	MATERNAL FETAL MEDICINE		4,532	
6	TRIAGE (8) LDR (10) / ANTEPARTUM (MFCU) (8 BEDS	5)	32,721	
7	POSTPARTUM / MIU (25 BEDS)		23,638	
8	NEONATAL ICU (36 INFANT POSITIONS)		28,985	
9	PEDIATRICS PEDIATRIC ICU (10 BEDS)		10 101	
10	PEDIATRIC ICU (10 BEDS)  PEDIATRIC MED/SURG / PIMU (25 BEDS)		13,431 23,862	
12	Subtotal		23,862 <b>149,468</b>	
13	Subtotal		149,400	
	ARNING & ADMINISTRATIVE SERVICES			
15	EDUCATION & ON-CALL			
16	CONFERENCE CENTER		16,031	
17	ALT-LEARNER LIBRARY, LOCKERS & LOUNGES		11,812	
18	ORIG- LEARNER LIBRARY, LOCKERS & LOUNGES			10,368
19	TOWER A ON-CALL ROOMS		2,080	
20	ADMINISTRATIVE			
21	MEDICAL COMMAND CENTER		3,426	
22	NURSING LOGISTICS		1,348	
23	TRANSITIONAL CARE		5,259	
24	Subtotal		10,032	
25				
26 St	IPPORT SERVICES EVS & TRANSPORT		10 100	
28	MAINTENANCE		10,100 9,079	
29	STORAGE, LOADING & RECEIVING		3,135	
30	Subtotal		19,179	
31	Subtotal		19,119	
32 <b>TC</b>	OTAL			
33	Total Departmental Gross Square Feet			
34	0% - Atrium / Mall Allowance			
35	15% - Interdepartmental Circulation		0	
36	10% - Mechanical / Electrical Allowance		0	
37	4% - Exterior Wall Allowance		0	
38	4% - Central Plant		0	
39	Total Building Gross Square Feet (BGSF) Base		0	

placed Program  dail  dit Union oper Solutions  ff Support sidents -Call Rooms rary? cility Offices? alth Information Management orkstations er dium dical Informatics sktop Support ice ision of MI Office Storage  er Asks Rehab m mab Workroom centralized Transport  mer Considerations curity centralized Transport	Confirm the gap  4 rooms in first flo 8 workstations 7 workstations + 7 7 workstation + 6	7 remote
dit Union oper Solutions off Support sidents -Call Rooms rary? cility Offices? alth Information Management orkstations er dium dical Informatics sktop Support ice ision of MI Office Storage  er Asks Rehab m hab Workroom centralized Transport  ner Considerations offirm eyewash locations curity centralized Transport	4 rooms in first flo 8 workstations 7 workstations + 7 7 workstation + 6	7 remote
adit Union opper Solutions off Support sidents -Call Rooms rary? cility Offices? alth Information Management orkstations er dium dical Informatics sktop Support ice ision of MI Office Storage  er Asks Rehab m nab Workroom centralized Transport  ner Considerations offirm eyewash locations curity centralized Transport	4 rooms in first flo 8 workstations 7 workstations + 7 7 workstation + 6	7 remote
oper Solutions  Iff Support  Sidents  -Call Rooms  Tarry?  Cility Offices?  Calth Information Management  Torkstations  For dium  dical Informatics  Sktop Support  Ice  Ision of MI Office  Storage  For Asks  Rehab  In Inab Workroom  Centralized Transport  Inter Considerations  Infirm eyewash locations  Curity  Centralized Transport	4 rooms in first flo 8 workstations 7 workstations + 7 7 workstation + 6	7 remote
Iff Support Sidents -Call Rooms rary? Sility Offices? alth Information Management Torkstations er dium dical Informatics Sktop Support Ice Ision of MI Office Storage  Per Asks Rehab Im Inab Workroom Centralized Transport  Informatics	4 rooms in first flo 8 workstations 7 workstations + 7 7 workstation + 6	7 remote
sidents -Call Rooms rary? cility Offices? alth Information Management rorkstations er dium dical Informatics sktop Support ice ision of MI Office Storage  er Asks Rehab m nab Workroom centralized Transport  ner Considerations efirm eyewash locations curity centralized Transport	4 rooms in first flo 8 workstations 7 workstations + 7 7 workstation + 6	7 remote
-Call Rooms rary? cility Offices? alth Information Management rorkstations er dium dical Informatics sktop Support ice ision of MI Office Storage	4 rooms in first flo 8 workstations 7 workstations + 7 7 workstation + 6	7 remote
rary?  cility Offices?  calth Information Management corkstations er dium  dical Informatics sktop Support ice ision of MI Office  Storage  car Asks  Rehab m nab Workroom centralized Transport  mer Considerations offirm eyewash locations curity centralized Transport	4 rooms in first flo 8 workstations 7 workstations + 7 7 workstation + 6	7 remote
cility Offices?  calth Information Management  corkstations er dium  dical Informatics sktop Support ice ision of MI Office Storage  car Asks Rehab m nab Workroom centralized Transport  cer Considerations offirm eyewash locations curity centralized Transport	4 rooms in first flo 8 workstations 7 workstations + 7 7 workstation + 6	7 remote
alth Information Management  orkstations er dium  dical Informatics sktop Support ice ision of MI Office Storage  er Asks Rehab m hab Workroom centralized Transport  ner Considerations firm eyewash locations curity centralized Transport	8 workstations 7 workstations + 7 7 workstation + 6	7 remote
rorkstations er dium  dical Informatics sktop Support fice fision of MI Office Storage  er Asks Rehab mab Workroom centralized Transport  ner Considerations firm eyewash locations curity centralized Transport	8 workstations 7 workstations + 7 7 workstation + 6	7 remote
er dium  dical Informatics  sktop Support  dice dision of MI Office Storage  er Asks Rehab m mab Workroom centralized Transport  mer Considerations offirm eyewash locations curity centralized Transport	8 workstations 7 workstations + 7 7 workstation + 6	7 remote
dical Informatics sktop Support ice ision of MI Office Storage  er Asks Rehab m nab Workroom centralized Transport  ner Considerations offirm eyewash locations curity centralized Transport	8 workstations 7 workstations + 7 7 workstation + 6	7 remote
sktop Support ice ision of MI Office Storage  er Asks Rehab m nab Workroom centralized Transport  ner Considerations nfirm eyewash locations curity centralized Transport	8 workstations 7 workstations + 7 7 workstation + 6	7 remote
ision of MI Office Storage  er Asks Rehab mab Workroom centralized Transport  ner Considerations nfirm eyewash locations curity centralized Transport	7 workstations + 7 7 workstation + 6	
ision of MI Office Storage  er Asks Rehab mab Workroom centralized Transport  ner Considerations nfirm eyewash locations curity centralized Transport	7 workstation + 6	
Storage  er Asks Rehab m nab Workroom centralized Transport  mer Considerations nfirm eyewash locations curity centralized Transport		remote
er Asks Rehab m nab Workroom centralized Transport  ner Considerations nfirm eyewash locations curity centralized Transport		
Rehab m nab Workroom centralized Transport mer Considerations nfirm eyewash locations curity centralized Transport		
m nab Workroom centralized Transport  mer Considerations ofirm eyewash locations curity centralized Transport		
nab Workroom centralized Transport  ner Considerations nfirm eyewash locations curity centralized Transport	- 1/5	
centralized Transport  ner Considerations  nfirm eyewash locations  curity  centralized Transport	- 46	
ner Considerations Infirm eyewash locations Curity Centralized Transport		
ofirm eyewash locations curity centralized Transport	Bed/Stetcher stora	rage - every other floor?
curity centralized Transport		
centralized Transport		
x space for administrative suites for lounge/break		
ice (Nursing Log, Transitional Care, MCC, etc.)		
terials Management Central Storage	Delete from progr	ram after confirmation - not in Dorra
cycling strategy (Steve)		
sumed to be Moving		
rsing Education		e in Conference Center
ucator - PACU/Procedure & Lead	Programmed with	Nursing Logistics
dmin		
rsing Logistics	Programmed with	Nursing Education

Reception / Public Support
Reception / Public Support   2   Waiting Room:
Waiting Room:
3 - Seats   6   20   6   Seats @ 20 SF/seat
4 - Wheelchair 5 - TV 0 0 5 6 - Amenity Feature 7 Consult Room 1 125 125 With computer; 5 seats @ 25 SF/seat 8 Public Toilet; Single Occupancy 1 65 65 9 Drinking Fountain Alcove 1 5 5 15 If required per codes 10 Subtotal 12 Typical Med/Surg Unit (25 Beds) 13 Private Patient Room 23 320 7,360 All ADA toilet / shower rooms; Rooms to include computer for staff use and computer/data ports for family use, sleeper & personal belonging storage; Locate PPE supply storage near entrance into each patient room; Include patien lift; Add lab label printer to every patient room 14 Isolation Private Patient Room 2 320 640 Infection Prevention to confirm quantity 15 Patient Anteroom, Isolation 2 70 140 Like anteroom but still want door direct from corridor into patient room 16 Bariatric Patient Room 10 360 0 Will not be located in Tower A 17 Charting Sub-Stations 13 15 195 Located between two patient rooms; 18 Handwashing Sink Alcoves - Corridor 19 Family Sub-Wait Alcoves 2 65 130 For family to step outside patient room 2 Unit Secretary Station 1 70 70 Location with visual oversight of unit entrance; 2 Unit Secretary Station 1 1 20 20 Printer, UPS; Unit Secretary computer for Two monitors; At station without unit sec'y 2 Fream Work Station: 2 380 760 2 Framity Cub-Station 1 20 Likely one on unit near Unit Secretary 2 Feature Tube Station 2 380 760 2 Likely one on unit near Unit Secretary 3 Feature Tube Station 4 52 5 - Staff Workstation 6 55 6 6 workstations @ 25 SF
1
6 - Amenity Feature 0 25 7 Consult Room 1 125 125 With computer; 5 seats @ 25 SF/seat 8 Public Toilet; Single Occupancy 1 65 65 9 Drinking Fountain Alcove 1 5 5 5 If required per codes 10 Subtotal 5 340 527 gross a 11 12 Typical Med/Surg Unit (25 Beds) 13 Private Patient Room 2 330 7,360 All ADA toilet / shower rooms; Rooms to include computer for staff use and computer/data ports for family use, sleeper & personal belonging storage; Locate PPE supply storage near entrance into each patient room; Include patier lift; Add lab label printer to every patient room 14 Isolation Private Patient Room 2 320 640 Infection Prevention to confirm quantity 15 Patient Anteroom, Isolation 2 70 140 Like anteroom but still want door direct from corridor into patient room 16 Bariatric Patient Room 0 360 0 Will not be located in Tower A 17 Charting Sub-Stations 13 15 195 Located between two patient rooms; 18 Handwashing Sink Alcoves - Corridor 4 110 40 Distributed along corridors 19 Family Sub-Wait Alcoves 2 65 130 For family to step outside patient room 20 Unit Secretary Station 1 70 70 Location with visual oversight of unit entrance; Connected to and part of primary team station with provider and collaboration rooms 21 Downtime Computer Workstation 1 20 20 Printer, UPS; Unit Secretary computer for Virtual Nursing Enclave Room 1 50 50 Two monitors; At station without unit sec'y 1 4 Team Work Station: 2 380 760 4 Family Workstation 2 5 SF
7 Consult Room 1 1 125 125 With computer; 5 seats @ 25 SF/seat  8 Public Toilet; Single Occupancy 1 65 65  9 Drinking Fountain Alcove 1 5 5 1 If required per codes  10 Subtotal 527 gross a.  11 Typical Med/Surg Unit (25 Beds)  13 Private Patient Room 23 320 7,360 All ADA toilet / shower rooms; Rooms to include computer for staff use and computer/data ports for family use, sleeper & personal belonging storage; Locate PPE supply storage near entrance into each patient room; Include patier lift; Add lab label printer to every patient room infraction Prevention to confirm quantity  14 Isolation Private Patient Room 2 320 640 Infection Prevention to confirm quantity  15 Patient Anteroom, Isolation 2 70 140 Like anteroom but still want door direct from corridor into patient room corridor into patient room on Will not be located in Tower A  16 Bariatric Patient Room 0 360 0 Will not be located in Tower A  17 Charting Sub-Stations 13 15 195 Located between two patient rooms;  18 Handwashing Sink Alcoves - Corridor 4 10 40 Distributed along corridors  19 Family Sub-Wait Alcoves 2 65 130 For family to step outside patient room  20 Unit Secretary Station 1 70 70 Location with visual oversight of unit entrance; Connected to and part of primary team station with provider and collaboration rooms  21 Downtime Computer Workstation 1 20 20 Printer, UPS; Unit Secretary computer for 22 Virtual Nursing Enclave Room 1 50 50 Two monitors; At station without unit sec'y 1 2 4 Team Work Station: 2 380 760  22 Fam Work Station: 2 380 760  23 Pneumatic Tube Station 6 25 6 workstations @ 25 SF
Public Toilet; Single Occupancy Prinking Fountain Alcove Subtotal  Private Patient Room Substant September 1
9 Drinking Fountain Alcove 10 Subtotal 11 12 Typical Med/Surg Unit (25 Beds) 13 Private Patient Room 23 320 7,360 All ADA toilet / shower rooms; Rooms to include computer for staff use and computer/data ports for family use, sleeper & personal belonging storage, Locate PPE supply storage near entrance into each patient room; Include patier lift; Add lab label printer to every patient room 14 Isolation Private Patient Room 2 320 640 Infection Prevention to confirm quantity 15 Patient Anteroom, Isolation 2 70 140 Like anteroom but still want door direct from corridor into patient room 16 Bariatric Patient Room 0 360 0 Will not be located in Tower A 17 Charting Sub-Stations 13 15 195 Located between two patient rooms; 18 Handwashing Sink Alcoves - Corridor 4 10 40 Distributed along corridors 19 Family Sub-Wait Alcoves 2 65 130 For family to step outside patient room 20 Unit Secretary Station 1 70 To Location with visual oversight of unit entrance; Connected to and part of primary team station with provider and collaboration rooms 21 Downtime Computer Workstation 1 20 20 Printer, UPS; Unit Secretary computer for 22 Virtual Nursing Enclave Room 1 50 50 Two monitors; At station without unit sec'y 23 Pneumatic Tube Station 2 380 760 25 - Staff Workstation 6 25 6 workstations @ 25 SF
10 Subtotal 340 527 gross at 11  12 Typical Med/Surg Unit (25 Beds)  13 Private Patient Room 23 320 7,360 All ADA toilet / shower rooms; Rooms to include computer for staff use and computer/data ports for family use, sleeper & personal belonging storage; Locate PPE supply storage near entrance into each patient room; Include patier lift; Add lab label printer to every patient room  14 Isolation Private Patient Room 2 320 640 Infection Prevention to confirm quantity  15 Patient Anteroom, Isolation 2 70 140 Like anteroom but still want door direct from corridor into patient room  16 Bariatric Patient Room 0 360 0 Will not be located in Tower A  17 Charting Sub-Stations 13 15 195 Located between two patient rooms;  18 Handwashing Sink Alcoves - Corridor 4 10 40 Distributed along corridors  19 Family Sub-Wait Alcoves 2 65 130 For family to step outside patient room  20 Unit Secretary Station 1 70 70 Location with visual oversight of unit entrance; Connected to and part of primary team station with provider and collaboration rooms  21 Downtime Computer Workstation 1 20 20 Printer, UPS; Unit Secretary computer for  22 Virtual Nursing Enclave Room 1 50 50 Two monitors; At station without unit sec'y  23 Pneumatic Tube Station 1 20 20 Likely one on unit near Unit Secretary  24 Team Work Station: 2 380 760  25 - Staff Workstation 6 25 6 workstations@ 25 SF
Typical Med/Surg Unit (25 Beds)  13 Private Patient Room  23 320 7,360  All ADA toilet / shower rooms; Rooms to include computer for staff use and computer/data ports for family use, sleeper & personal belonging storage; Locate PPE supply storage near entrance into each patient room; Include patier lift; Add lab label printer to every patient room lift; Add lab label printer label staff and label printer label staff and label printer labels and conflation labels l
Private Patient Room  23 320 7,360 All ADA toilet / shower rooms; Rooms to include computer for staff use and computer/data ports for family use, sleeper & personal belonging storage; Locate PPE supply storage near entrance into each patient room; Include patier lift; Add lab label printer to every patient room  14 Isolation Private Patient Room  2 320 640 Infection Prevention to confirm quantity  15 Patient Anteroom, Isolation  2 70 140 Like anteroom but still want door direct from corridor into patient room  16 Bariatric Patient Room  0 360 0 Will not be located in Tower A  17 Charting Sub-Stations  13 15 195 Located between two patient rooms;  18 Handwashing Sink Alcoves - Corridor  4 10 40 Distributed along corridors  19 Family Sub-Wait Alcoves  2 65 130 For family to step outside patient room  20 Unit Secretary Station  1 70 70 Location with visual oversight of unit entrance; Connected to and part of primary team station with provider and collaboration rooms  21 Downtime Computer Workstation  1 20 20 Printer, UPS; Unit Secretary computer for  22 Virtual Nursing Enclave Room  1 50 50 Two monitors; At station without unit sec'y  23 Pneumatic Tube Station  2 380 760  25 - Staff Workstation  6 25 6 workstations @ 25 SF
Private Patient Room  23 320 7,360 All ADA toilet / shower rooms; Rooms to include computer for staff use and computer/data ports for family use, sleeper & personal belonging storage; Locate PPE supply storage near entrance into each patient room; Include patier lift; Add lab label printer to every patient room lift; Add lab label printer to every patient room lift; Add lab label printer to every patient room lift; Add lab label printer to every patient room lift; Add lab label printer to every patient room lift; Add lab label printer to every patient room lift; Add lab label printer to every patient room lift; Add lab label printer to every patient room under the patient Room lift; Add lab label printer to every patient room lift; Add lab label printer to every patient room lift; Add lab label printer to every patient room lift; Add lab label printer to every patient room under lift; Add lab label printer to every patient room lift
computer for staff use and computer/data ports for family use, sleeper & personal belonging storage; Locate PPE supply storage near entrance into each patient room, Include patier lift; Add lab label printer to every patient room lift; Add lab la
for family use, sleeper & personal belonging storage; Locate PPE supply storage near entrance into each patient room; Include patier lift; Add lab label printer to every patient room label patient room label printer to every patient room label pat
storage; Locate PPE supply storage near entrance into each patient room; Include patier lift; Add lab label printer to every patient room lift; Ad
entrance into each patient room; Include patient lift; Add lab label printer to every patient room lift, Add lab label printer to every patient room lift, Add lab label printer to every patient room lift, Add lab label printer to every patient room lift, Add lab label printer to every patient room lift, Add lab label printer to every patient room lift, Add lab label printer to every patient room lift, Add lab label printer to every patient room lift, Add lab label printer to every patient room lift, Add lab label printer to every patient room lift, Add lab label printer to every patient room labeling lift, Add lab label printer to every eventure of the patient room labeling lift, Add label printer to every eventure of the patient room labeling lift, Add label patient room labeling lift, Add labe
14Isolation Private Patient Room2320640Infection Prevention to confirm quantity15Patient Anteroom, Isolation270140Like anteroom but still want door direct from corridor into patient room16Bariatric Patient Room03600Will not be located in Tower A17Charting Sub-Stations1315195Located between two patient rooms;18Handwashing Sink Alcoves - Corridor41040Distributed along corridors19Family Sub-Wait Alcoves265130For family to step outside patient room20Unit Secretary Station17070Location with visual oversight of unit entrance; Connected to and part of primary team station with provider and collaboration rooms21Downtime Computer Workstation12020Printer, UPS; Unit Secretary computer for22Virtual Nursing Enclave Room15050Two monitors; At station without unit sec'y23Pneumatic Tube Station12020Likely one on unit near Unit Secretary24Team Work Station:238076025- Staff Workstation6256 workstations @ 25 SF
15Patient Anteroom, Isolation270140Like anteroom but still want door direct from corridor into patient room16Bariatric Patient Room03600Will not be located in Tower A17Charting Sub-Stations1315195Located between two patient rooms;18Handwashing Sink Alcoves - Corridor41040Distributed along corridors19Family Sub-Wait Alcoves265130For family to step outside patient room20Unit Secretary Station170ToLocation with visual oversight of unit entrance; Connected to and part of primary team station with provider and collaboration rooms21Downtime Computer Workstation12020Printer, UPS; Unit Secretary computer for22Virtual Nursing Enclave Room15050Two monitors; At station without unit sec'y23Pneumatic Tube Station12020Likely one on unit near Unit Secretary24Team Work Station:238076025- Staff Workstation6256 workstations @ 25 SF
Corridor into patient room  Corridor into patient room  Bariatric Patient Room  Charting Sub-Stations  Charting Sub-Stations  Bariatric Patient Room  Charting Sub-Stations  Charting Sub-Station Sink Alcoves - Corridor  4 10 40 Distributed along corridors  For family to step outside patient room  Connected to and part of primary team station with provider and collaboration rooms  Connected to and part of primary team station with provider and collaboration rooms  Downtime Computer Workstation  Connected to and part of primary team station with provider and collaboration rooms  Printer, UPS; Unit Secretary computer for  Virtual Nursing Enclave Room  Charting Sub-Station Sink Alcoves  Connected to and part of primary team station with provider and collaboration rooms  Two monitors; At station without unit sec'y  Likely one on unit near Unit Secretary  Likely one on unit near Unit Secretary  Staff Workstation:  Connected to and part of primary team station with provider and collaboration rooms  Connected to and part of primary team station with provider and collaboration rooms  Likely one on unit near Unit Secretary  Connected to and part of primary team station with provider and collaboration rooms  Likely one on unit near Unit Secretary  Connected to and part of primary team station with provider and collaboration rooms  Connected to and part of primary team station with provider and collaboration rooms  Likely one on unit near Unit Secretary  Connected to and part of primary team station with provider and collaboration rooms  Connected to and part of primary team station with provider and collaboration rooms  Connected to and part of primary team station with provider and collaboration rooms  Connected to and part of primary team station with provider and collaboration rooms  Connected to and part of primary team station with provi
16Bariatric Patient Room03600Will not be located in Tower A17Charting Sub-Stations1315195Located between two patient rooms;18Handwashing Sink Alcoves - Corridor41040Distributed along corridors19Family Sub-Wait Alcoves265130For family to step outside patient room20Unit Secretary Station17070Location with visual oversight of unit entrance; Connected to and part of primary team station with provider and collaboration rooms21Downtime Computer Workstation12020Printer, UPS; Unit Secretary computer for22Virtual Nursing Enclave Room15050Two monitors; At station without unit sec'y23Pneumatic Tube Station12020Likely one on unit near Unit Secretary24Team Work Station:238076025- Staff Workstation6256 workstations @ 25 SF
17 Charting Sub-Stations 18 Handwashing Sink Alcoves - Corridor 19 Family Sub-Wait Alcoves 20 Unit Secretary Station 21 Downtime Computer Workstation 22 Virtual Nursing Enclave Room 23 Pneumatic Tube Station 24 Team Work Station 25 - Staff Workstation 26 Sink Alcoves - Corridor 27 Corridor 28 Distributed along corridors 4 10 40 Distributed along corridors 4 120 Eocation with visual oversight of unit entrance; Connected to and part of primary team station with provider and collaboration rooms 4 1 20 20 Printer, UPS; Unit Secretary computer for 4 20 20 Likely one on unit near Unit Secretary 6 Workstation: 7 Downtime Computer Workstation 8 2 380 760 9 Connected to and part of primary team station with provider and collaboration rooms 9 Printer, UPS; Unit Secretary computer for 9 Unit Secretary computer for for for for for for for f
Handwashing Sink Alcoves - Corridor  Unit Secretary Station  Handwashing Sink Alcoves - Corridor  Location with visual oversight of unit entrance; Connected to and part of primary team station with provider and collaboration rooms  Handwashing Sink Alcoves - Corridor  Location with visual oversight of unit entrance; Connected to and part of primary team station with provider and collaboration rooms  Printer, UPS; Unit Secretary computer for  Virtual Nursing Enclave Room  Handwashing Sink Alcoves - Corridor  Location with visual oversight of unit entrance; Connected to and part of primary team station with provider and collaboration rooms  Printer, UPS; Unit Secretary computer for  Two monitors; At station without unit sec'y  Likely one on unit near Unit Secretary  Team Work Station:  Location with visual oversight of unit entrance; Connected to and part of primary team station with provider and collaboration rooms  Location with visual oversight of unit entrance; Connected to and part of primary team station with provider and collaboration rooms  Location with visual oversight of unit entrance; Connected to and part of primary team station with provider and collaboration rooms  Location with visual oversight of unit entrance; Connected to and part of primary team station with provider and collaboration rooms  Location with visual oversight of unit entrance; Connected to and part of primary team station with provider and collaboration rooms  Location with visual oversight of unit entrance; Connected to and part of primary team station with provider and collaboration rooms  Location with visual oversight of unit entrance; Connected to and part of primary team station with provider and collaboration rooms  Location with visual oversight of unit entrance; Connected to and part of primary team station with provider and collaboration rooms  Location with visual oversight of unit entrance; Connected to and pa
19 Family Sub-Wait Alcoves 20 Unit Secretary Station 21 Downtime Computer Workstation 22 Virtual Nursing Enclave Room 23 Pneumatic Tube Station 24 Team Work Station 25 - Staff Workstation 26 Unit Secretary Station 27 Downtime Computer Workstation 28 Powntime Computer Workstation 29 Virtual Nursing Enclave Room 20 Downtime Computer Workstation 21 Downtime Computer Workstation 22 Virtual Nursing Enclave Room 23 Pneumatic Tube Station 24 Team Work Station: 25 Owntime Computer Workstation 26 Staff Workstation: 26 Owntime Computer Workstation 1 20 20 Printer, UPS; Unit Secretary computer for 20 20 Unit Secretary 20
Unit Secretary Station  1 70 70 Location with visual oversight of unit entrance; Connected to and part of primary team station with provider and collaboration rooms  Downtime Computer Workstation  1 20 20 Printer, UPS; Unit Secretary computer for  Virtual Nursing Enclave Room  1 50 50 Two monitors; At station without unit see'y  Pneumatic Tube Station  1 20 20 Likely one on unit near Unit Secretary  Team Work Station:  2 380 760  Staff Workstation  6 25 6 workstations @ 25 SF
Connected to and part of primary team station with provider and collaboration rooms  21 Downtime Computer Workstation 1 20 20 Printer, UPS; Unit Secretary computer for  22 Virtual Nursing Enclave Room 1 50 50 Two monitors; At station without unit sec'y  23 Pneumatic Tube Station 1 20 20 Likely one on unit near Unit Secretary  24 Team Work Station: 2 380 760  25 - Staff Workstation 6 25 6 workstations @ 25 SF
with provider and collaboration rooms  21 Downtime Computer Workstation 1 20 20 Printer, UPS; Unit Secretary computer for  22 Virtual Nursing Enclave Room 1 50 50 Two monitors; At station without unit sec'y  23 Pneumatic Tube Station 1 20 20 Likely one on unit near Unit Secretary  24 Team Work Station: 2 380 760  25 - Staff Workstation 6 25 6 workstations @ 25 SF
21Downtime Computer Workstation12020Printer, UPS; Unit Secretary computer for22Virtual Nursing Enclave Room15050Two monitors; At station without unit sec'y23Pneumatic Tube Station12020Likely one on unit near Unit Secretary24Team Work Station:238076025- Staff Workstation6256 workstations @ 25 SF
22Virtual Nursing Enclave Room15050Two monitors; At station without unit sec'y23Pneumatic Tube Station12020Likely one on unit near Unit Secretary24Team Work Station:238076025- Staff Workstation6256 workstations @ 25 SF
23Pneumatic Tube Station12020Likely one on unit near Unit Secretary24Team Work Station:238076025- Staff Workstation6256 workstations @ 25 SF
24 Team Work Station:       2 380 760         25 - Staff Workstation       6 25 6 workstations @ 25 SF
25 - Staff Workstation 6 25 6 workstations @ 25 SF
9
26 - Staff Workstation/Enclave Room 2 50 Acoustic privacy
27 - Handheld Equipment Storage / 1 15 Glucometers and Rover Phones
28 - Mobile Computer Docking 3 15
29 - Office Equipment Alcove 1 25
30 - Document Deconstruction Cabinet 1 10
31 - Telemetry Monitor Station - Step Down 1 25 Wall-mounted monitor(s); Verify requirement for
Unit M/S Units
32 - Hydration Station 1 10
33 Provider Workroom 2 200 400 Attached to team station
34 - Charting Workstation 6 25 6 workstations @ 25 SF
35 - Open / Standing Space 1 50 For gathering during teaching
36 Code Cart Alcove 2 15 30
37 Team Huddle/Collaboration Room 1 335 335 Team Room used by physicians, med students
residents, nursing staff and/or ancillary staff

			Unit		
F	Room or Space	Qty.	Area	Total	Planning Notes
		-			
38	- Charting Workstation	4	25		4 workstations @ 25 SF
39	- Central Monitor Workstation	0	25		Wall mounted slave monitor if required
40	- Collaboration Table	8	25		Seating for 8 @ 25 SF/seat; For group
41	- Monitor/Smartboard/White Board	1	10		
42	- Office Equipment Alcove	1	25 470	0.40	
43	Medication Room:	2	170	340	
44	- Door / Vestibule	1	25 25		
45	- Work Counter w/Sink	1	25		
46	- Full Size Refrigerator	1	20		Mary making an arrival
47 40	- Computer Station	1	15		May not be required
48	- Automated Med Unit (AMU)	2	20		Omnicell: Main and Auxiliary
49	- IV Cart	1	25		Based on equivalent of 1 cart @ 2' x 5'
50	- Medication Return Bin	1	5		
51 50	- Biohazardous Waste Container	1	5		
52	- Waste Receptacle	1	5		
53	- Pharmacy Waste Receptacle	1	5	000	
54	Clean Supply Room	2	180	360	
55	- Door / Vestibule	1	25		D
56	- Supply Storage	5	25		Based on equivalent of 5 carts @ 2' x 5'
57	- Equipment Holding	2	15		Cart with outlets on wall for continuous equipment charging requested
58	Medical Tank Storage (Fully & Empty)	2	10	20	charging requested
59	Linen Cart & Blanket Warmer Alcove	2	40	80	
60	Soiled Workroom	1	135	135	Eyewash per Cooper Infection Prevention. May not be needed for med/surg
61	- Door / Vestibule	1	25		
62	- Work Counter w/Sink	1	25		
63	- Service Sink	0	10		Bedpan flushing device in patient toilet rooms.  Hypothermia unit - needs to be drained after patient use. Floor drain desirable?
64	- Biohazardous Waste Container	1	5		•
65	- Trash Container	1	25		
66	- Soiled Linen Cart	1	25		
67	- Equipment Holding	2	15		Cart with outlets on wall for continuous equipment charging requested
68	Linen Chute	1	10	10	
69	Trash Chute	1	10	10	
70	Nourishment Room	1	110	110	Accessible to staff only
71	- Door / Vestibule	1	25		
72	- Work Counter w/Sink	1	25		
73	- Coffee Machine	1	10		
74	- Microwave	1	10		Desirable
75	- Ice Machine	1	10		Desirable in addition to family pantry
76	- Refrigerator	1	20		Unit provided food and patient food
77	- Waste Receptacle	1	5		•
78	- Recycling Receptacle	1	5		
79	Family Pantry (Alcove)	1	40	40	Ice & water dispenser, coffee; Accessible to
79	Family Pantry (Alcove)	1	40	40	Ice & water dispenser, coffee; Accessible to

Room or Space						
Bo		Room or Space	Qtv.	Unit Area	Total	Planning Notes
Stores 24 trays   Stores 24 trays   Stores 24 trays   Stores 24 trays   Fig requires a room or alcove—size minimum of 10 square feet per bed (		icom of opinion	٠.,.	700	7 0 00.1	· · · · · · · · · · · · · · · · · · ·
Portable Equipment Alcove   2   50   100   C-Arm Park (3' x 10' min SF); Portable CR Reader; Hoyer Lift; Portable Ultro-Docking Station	80	Dietary Tray Cart Storage (Alcove)	1	15	15	Off-stage location; Storage of dirty trays (1 cart stores 24 trays)
Portable Equipment Alcove   2   50   100   C-AmP Park (3" x 10" min SF). Portate CR Reader; Hoyte Lift; Portable Ultr. Docking Station	81	Equipment Storage	1	200	200	FGI requires a room or alcove—sized to provide a minimum of 10 square feet per bed (2.1-2.8.13.2)
Wheelchair / Stretcher Alcove   2   50   100   Each alcove includes 1 stretcher / 2   1 per 12 beds	82	Portable Equipment Alcove	2	50	100	C-Arm Park (3' x 10' min SF); Portable X-ray and CR Reader; Hoyer Lift; Portable Ultrasound /
Bed Storage Alcove   2   50   100   1   1   2   2   2   2   2   2   2   2	83	Cart Alcove	4	15	60	
86 EVS Room	84	Wheelchair / Stretcher Alcove	2	50	100	Each alcove includes 1 stretcher / 2 wheelchairs; 1 per 12 beds
87   EVS Paper Supplies   1   15   15   17,935   1849   1849   17,935   1849   1849   17,935   1849   1849   17,935   1849   1849   17,935   1849   1849   17,935   1849   1849   17,935   1849	85	-	2	50	100	Verify based on overall plan for bed storage
11,935   1849   1900   11,935   1849   1900   11,935   1849   1900   11,935   1849   1900   11,935   1849   1900   11,935   1849   1900   11,935   1849   1900   11,935   1849   1900   11,935   1849   1900   190	86		1		50	Mop basin, housekeeping cart, Verify eyewash
Section   Staff Support   Staff Support   Staff Support   Suppor	87	EVS Paper Supplies	1	15	15	
OAdministrative and Staff Support   Care   Counter w/sink, Coffee, MW, Refrig		Subtotal			11,935	18499 gross area
91         Office, Medical Director         0         110         0         Assume office located elsewhere           92         Office, Clinical Director         1         110         110         110           93         Office, Assistant Clinical Director         1         110         110         Leadership structure to be determine           94         Workstation, Clinical Nurse Manager         1         50         50         1         workstation @ 50 SF/workstation           95         Office, Nurse Educator         1         80         80         Includes 1 workstation @ 50 SF/workstation           96         Workstation, Clinical Pharmacist         1         50         50         1 workstation @ 50 SF/workstation           97         Workstation, Transitional Case Manager         1         50         50         1 workstation @ 50 SF/workstation; conversations           98         Workstation, Flex         1         50         50         1 workstation @ 50 SF/workstation; conversations           99         Provider/Staff Lounge/Locker Room         1         462         462           100         - Table Seating Area         8         25         8 seats @ 25 SF/seat           101         - Pantry         1         70         Counter w/sink, Coffee, MW, Refrig </td <td></td> <td>Administrative and Staff Support</td> <td></td> <td></td> <td></td> <td>Leadership offices with oversight of unit activity</td>		Administrative and Staff Support				Leadership offices with oversight of unit activity
92 Office, Clinical Director         1         110         110         110         110         110         110         110         Leadership structure to be determine of the determine of the structure of the structure of the determine of the structure of the			0	110	0	-
93         Office, Assistant Clinical Director         1         110         Leadership structure to be determine           94         Workstation, Clinical Nurse Manager         1         50         50         1 workstation @ 50 SF/workstation           95         Office, Nurse Educator         1         80         80         Includes 1 workstation @ 50 SF/workstation           96         Workstation, Clinical Pharmacist         1         50         50         1 workstation @ 50 SF/workstation           97         Workstation, Transitional Case Manager         1         50         50         1 workstation @ 50 SF/workstation           98         Workstation, Flex         1         50         50         1 workstation @ 50 SF/workstation           99         Provider/Staff Lounge/Locker Room         1         462         462           100         - Table Seating Area         8         25         8 seats @ 25 SF/seat           101         - Pantry         1         70         Counter w/sink, Coffee, MW, Refrig           102         - Trash Container         1         5           103         - Recycle Container         1         5           104         - Coat Closet         1         2           105         - Staff Locker Alcove		•				Assume office located elsewhere
94         Workstation, Clinical Nurse Manager         1         50         50         1 workstation @ 50 SF/workstation           95         Office, Nurse Educator         1         80         80         Includes 1 workstation @ 50 SF workstation           96         Workstation, Clinical Pharmacist         1         50         50         1 workstation @ 50 SF/workstation           97         Workstation, Flex         1         50         50         1 workstation @ 50 SF/workstation; conversations           98         Workstation, Flex         1         50         50         1 workstation @ 50 SF/workstation; conversations           99         Provider/Staff Lounge/Locker Room         1         462         462           100         - Table Seating Area         8         25         8 seats @ 25 SF/seat           101         - Pantry         1         70         Counter W/sink, Coffee, MW, Refrig           102         - Trash Container         1         5           103         - Recycle Container         1         5           104         - Coat Closet         1         20           105         - Staff Locker Alcove         81         2         Three tier locker units;           106         Staff Locker Room         1						Leadership structure to be determined
95 Office, Nurse Educator  96 Workstation, Clinical Pharmacist  97 Workstation, Transitional Case Manager  98 Workstation, Transitional Case Manager  99 Workstation, Transitional Case Manager  90 Workstation, Transitional Case Manager  91 50 50 1 workstation @ 50 SF/workstation; conversations  92 Workstation, Flex  93 Workstation, Flex  94 1 50 50 1 workstation @ 50 SF/workstation; conversations  95 Provider/Staff Lounge/Locker Room  10 462 462  100 - Table Seating Area  10 5 8 25 8 seats @ 25 SF/seat  101 - Pantry  10 70 Counter w/sink, Coffee, MW, Refrig  10 - Trash Container  10 5 5 130 Distributed on unit; not in lounge  10 5 Staff Locker Alcove  10 8 Staff Toilets  10 8 Staff Lactation Room  10 8 Staff Lactation Room  11 80 80  10 8 Staff Lactation Room  12 80 80 Handwashing sink and counter  10 9 On-Call Suite:  11 400 400 For standardization and flexibility  10 - On-Call Toilet/Shower Room  2 80 Single occupancy  11 Infrastructure  11 Infrastructure  11 TR Room  1 220 220 Assume one per floor  11 Infrastructure  11 Infrastructure						
Morkstation, Clinical Pharmacist   1   50   50   1 workstation @ 50 SF/workstation						_
97         Workstation, Transitional Case Manager         1         50         50         1 workstation @ 50 SF/workstation; conversations           98         Workstation, Flex         1         50         50         1 workstation @ 50 SF/workstation; conversations           99         Provider/Staff Lounge/Locker Room         1         462         462           100         - Table Seating Area         8         25         8 seats @ 25 SF/seat           101         - Pantry         1         70         Counter w/sink, Coffee, MW, Refrig           102         - Trash Container         1         5           103         - Recycle Container         1         5           104         - Coat Closet         1         20           105         - Staff Locker Alcove         81         2         Three tier locker units;           106         Staff Respite Room         1         80         80           107         Staff Respite Room         1         80         80           108         Staff Lactation Room         1         80         80           109         On-Call Room         3         80           111         - On-Call Toilet/Shower Room         2         80           11						allowance for storage
Conversations   Conversation						_
99         Provider/Staff Lounge/Locker Room         1         462         462           100         - Table Seating Area         8         25         8 seats @ 25 SF/seat           101         - Pantry         1         70         Counter w/sink, Coffee, MW, Refrig           102         - Trash Container         1         5           103         - Recycle Container         1         5           104         - Coat Closet         1         20           105         - Staff Locker Alcove         81         2         Three tier locker units;           106         Staff Respite Room         1         80         80         Both Distributed on unit; not in lounge           107         Staff Lactation Room         1         80         80         Handwashing sink and counter           109         On-Call Suite:         1         400         400         For standardization and flexibility           110         - On-Call Room         3         80         Single occupancy           112         Subtotal         1,652         Single occupancy           113         Infrastructure         1         20         Assume one per floor           116         Electrical Room         2         120		_				conversations
100 - Table Seating Area   8   25   8 seats @ 25 SF/seat     101 - Pantry		•				1 workstation @ 50 SF/workstation
101 - Pantry       1       70       Counter w/sink, Coffee, MW, Refrig         102 - Trash Container       1       5         103 - Recycle Container       1       5         104 - Coat Closet       1       20         105 - Staff Locker Alcove       81       2       Three tier locker units;         106 Staff Toilets       2       65       130       Distributed on unit; not in lounge         107 Staff Respite Room       1       80       80         108 Staff Lactation Room       1       80       80       Handwashing sink and counter         109 On-Call Suite:       1       400       400       For standardization and flexibility         110 - On-Call Room       3       80         111 - On-Call Toilet/Shower Room       2       80       Single occupancy         112       Subtotal       1,652       256         113       TR Room       1       20       220       Assume one per floor         116 Electrical Room       2       120       240       Verify size					462	
102       - Trash Container       1       5         103       - Recycle Container       1       5         104       - Coat Closet       1       20         105       - Staff Locker Alcove       81       2       Three tier locker units;         106       Staff Toilets       2       65       130       Distributed on unit; not in lounge         107       Staff Respite Room       1       80       80       Handwashing sink and counter         109       On-Call Suite:       1       400       400       For standardization and flexibility         110       - On-Call Room       3       80       Single occupancy         112       Subtotal       1,652       Single occupancy         113       TR Room       1       20       220       Assume one per floor         116       Electrical Room       2       120       240       Verify size						_
103       - Recycle Container       1       5         104       - Coat Closet       1       20         105       - Staff Locker Alcove       81       2       Three tier locker units;         106       Staff Toilets       2       65       130       Distributed on unit; not in lounge         107       Staff Respite Room       1       80       80       Handwashing sink and counter         109       On-Call Suite:       1       400       400       For standardization and flexibility         110       - On-Call Room       3       80       Single occupancy         111       - On-Call Toilet/Shower Room       2       80       Single occupancy         113       Subtotal       1,652       256         113       TR Room       1       220       220       Assume one per floor         116       Electrical Room       2       120       240       Verify size		•				Counter w/sink, Coffee, MW, Refrig
104 - Coat Closet       1       20         105 - Staff Locker Alcove       81       2       Three tier locker units;         106 Staff Toilets       2       65       130       Distributed on unit; not in lounge         107 Staff Respite Room       1       80       80         108 Staff Lactation Room       1       80       80       Handwashing sink and counter         109 On-Call Suite:       1       400       400       For standardization and flexibility         110 - On-Call Room       3       80       Single occupancy         112 - On-Call Toilet/Shower Room       2       80       Single occupancy         113       1,652       256         113       1       220       220       Assume one per floor         115 TR Room       1       20       240       Verify size			· ·			
105         - Staff Locker Alcove         81         2         Three tier locker units;           106         Staff Toilets         2         65         130         Distributed on unit; not in lounge           107         Staff Respite Room         1         80         80         Handwashing sink and counter           108         Staff Lactation Room         1         400         400         For standardization and flexibility           109         On-Call Suite:         1         400         400         For standardization and flexibility           110         - On-Call Toilet/Shower Room         2         80         Single occupancy           112         Subtotal         1,652         256           113         1         1,652         256           113         1         20         220         Assume one per floor           116         Electrical Room         2         120         240         Verify size		-	· ·			
106       Staff Toilets       2       65       130       Distributed on unit; not in lounge         107       Staff Respite Room       1       80       80         108       Staff Lactation Room       1       80       80       Handwashing sink and counter         109       On-Call Suite:       1       400       400       For standardization and flexibility         110       - On-Call Room       3       80       Single occupancy         112       Subtotal       1,652       256         113       14       Infrastructure       1       20       220       Assume one per floor         116       Electrical Room       2       120       240       Verify size						
107       Staff Respite Room       1       80       80         108       Staff Lactation Room       1       80       80       Handwashing sink and counter         109       On-Call Suite:       1       400       400       For standardization and flexibility         110       - On-Call Room       3       80       Single occupancy         112       Subtotal       1,652       256         113       14       Infrastructure       1       220       220       Assume one per floor         116       Electrical Room       2       120       240       Verify size						•
108         Staff Lactation Room         1         80         80         Handwashing sink and counter           109         On-Call Suite:         1         400         400         For standardization and flexibility           110         - On-Call Room         3         80         Single occupancy           112         Subtotal         1,652         256           113         114         Infrastructure         1         220         220         Assume one per floor           116         Electrical Room         2         120         240         Verify size						Distributed on unit; not in lounge
109 On-Call Suite:       1 400 400 For standardization and flexibility         110 - On-Call Room       3 80         111 - On-Call Toilet/Shower Room       2 80 Single occupancy         112 Subtotal       1,652         113         114 Infrastructure         115 TR Room       1 220 220 Assume one per floor         116 Electrical Room       2 120 240 Verify size		•				
110 - On-Call Room       3       80         111 - On-Call Toilet/Shower Room       2       80       Single occupancy         112 Subtotal       1,652       256         113       114 Infrastructure         115 TR Room       1       220       220 Assume one per floor         116 Electrical Room       2       120       240 Verify size						
111 - On-Call Toilet/Shower Room       2       80       Single occupancy         112 Subtotal       1,652       256         113       114 Infrastructure         115 TR Room       1       220       220 Assume one per floor         116 Electrical Room       2       120       240 Verify size					400	For standardization and flexibility
112     Subtotal     1,652     256       113       114 Infrastructure       115 TR Room     1 220 220 Assume one per floor       116 Electrical Room     2 120 240 Verify size						Cingle equipopay
113         114 Infrastructure         115 TR Room       1 220 220 Assume one per floor         116 Electrical Room       2 120 240 Verify size			2	<u> </u>	1 652	
114 Infrastructure         115 TR Room       1 220 220 Assume one per floor         116 Electrical Room       2 120 240 Verify size		Subtotal			1,032	2561 gross area
115       TR Room       1       220       220       Assume one per floor         116       Electrical Room       2       120       240       Verify size		nfrastructure				
116 Electrical Room 2 120 240 Verify size			1	220	220	Assume one per floor
11 <i>i</i> Subtotal 460 71	117	Subtotal		_	460	713 gross area
118						
119						

	Unit	
Room or Space	Qty. Area Total Planning Notes	
120 Total Net Area	14,387 DNSF	
121 Net to Gross Factor	1.55	
122 Departmental Gross Area	22,300 DGSF	

# OUTPATIENT CLINIC ANTEPARTUM DIAGNOSTIC CENTER

Non Licensed

					Non Licensed
			11-74		
	Doom or Space	064	Unit Area	Total	Planning Notes
	Room or Space	Qty.	Alea	TOTAL	Flaming Notes
1	Reception / Public Support				
2	Reception/Check-In	1	70	70	Greeter Function
3	Private Reception / Check-Out Scheduling	1	70	70	Sit down station with acoustic privacy
4	PSR/Call Station	3	50	150	3 workstations @ 50 SF/workstation with
-	1 or your otation	· ·	00	100	acoustic privacy
5	Office Equipment/Supply Storage	1	40	40	•
6	Document Deconstruction Cabinet	1	10	10	
7	Waiting Room:	1	415	415	Family meetings; With computer; 5 seats
					@ 25 SF/seat; Ideal access from unit and
8	- Seats	18	20		18 seats @ 20 SF/seat; Based on 3
9	- Wheelchair/Stroller	2	25		patients per ultrasound/consult rooms Floor space for wheelchair or stroller
10	- TV	1	25 5		Desirable
11	- TV - Play Area	0	80		Not desired
12	Public Toilet; Single Occupancy	1	65	65	Verify fixture count with local authority
13	Bottled Water/Drinking Fountain Alcove	1	5	5	Desirable
14	Subtotal	'	<b>-</b>	825	1114 gross area
15	Subtotal			020	1114 gross area
	Maternal Fetal Medicine Clinic				
17	Nursing Assessment/Phlebotomy Room	1	100	100	Locate near team workroom; Blood
• • •	reading / 65655ment/ mesotemy reading	•	100	100	pressure and scale; Computer
18	Specimen Processing Lab:	1	95	95	
19	- Door / Vestibule	1	25		
20	- Work Counter w/Sink	1	25		
21	- PUBS (hemoglobin) analyzer	0	10		Umbilical Transfusion - LAB? Further
22	- U.C. Refrigerator	1	10		Transport Media Storage
23	- Computer Station	0	15		Will use computer in assessment room
24	- Shipping Supply Storage	1	25		
25	- Biohazardous Waste Container	1	5		
26	- Waste Receptacle	1	5		
27	Ultrasound/Exam Rooms	4	180	720	Counter w/ hand washing sink, trophon
					unit (to be confirmed with infection
28	Dedicated Dationt Tailet Dages	4	65	260	prevention); guest chair
20 29	Dedicated Patient Toilet Room	4			5 coats @ 25 NSE/coat and monitor: Ideal
29	Consult Room	2	125	250	5 seats @ 25 NSF/seat and monitor; Ideal for NICU and Lactation consults as well;
					Can be used for grieving
30	Team Workroom	1	270	270	59
31	- Charting Workstation	7	25		7 workstations @ 25 SF for Nurse (1),
					sonographers (4), learners (2)
32	- Charting Workstation/Enclave Room	1	50		Acoustic Privacy
33	- Office Equipment Alcove	1	25		
34	- Document Deconstruction Cabinet	1	10		
35	- Hydration Station	1	10		
36	Procedure Cart Alcove	1	15	15	
37	Clean Supply Room	1	120	120	Supples ordered by MFM department
38	Soiled Workroom	1	125	125	
39	- Door / Vestibule	1	25		1 wow triage and AP
40	- Work Counter w/Sink	1	25		

41	- Handwashing Sink	1	10			
42	- Trash Container	1	25			
43	- Soiled Linen Cart	1	25			
44	- Equipment Holding	1	15		Floorspace Allowand	ce
45	Subto	tal		1,955		2639 gross area
46						
47 <b>/</b>	Administrative / Staff					
48	Office, Manager	1	110	110		
49	Office, Physician In Charge	0	110	0		
50	Office, Genetic Counselor	1	110	110	Will meet with patier	nts
51	Provider/Staff Lounge/Locker Room	1	292	292		
52	- Table/Seating Area	6	25		6 seats @ 25 SF/sea	at
53	- Pantry	1	70		Sink/counter, coffee	, refrigerator,
54	- Trash Container	1	5			
55	- Recycle Container	1	5			
56	- Coat Closet	1	20			
57	- Staff Locker Alcove	21	2		21 3-tier lockers	
58	Staff Toilet; Single Occupancy	1	65	65		
59	Subto	tal		577		779 gross area
60						
61 <b>I</b>	nfrastructure				Assume located on f	floor
62	TR Room	0	220	0		
63	Electrical Room	0	60	0	Verify size	
64	Subto	tal		0		0 gross area
65_						
66 <b>1</b>	Total Net Area	0		3,357 D	NSF	
67 N	Net to Gross Factor			1.35		
68 <b>[</b>	Departmental Gross Area			4,532 D	GSF	

### MFCU - MATERNAL FETAL CARE UNIT TRIAGE (8 ROOMS), LDR (10 ROOMS), AP 8 ROOMS

			Unit		
F	Room or Space	Qty.	Area	Total	Planning Notes
1 6	Reception / Public Support				
2	Waiting Room:	1	455	455	Allow for visualization of waiting space by unit
3	- Seats	20	20		20 seats @ 20 SF/seat; Could be reduced if space requires
4	- Wheelchair	2	25		Wheelchair or stroller allowance
5	- TV	1	5		
6	- Pantry / Nourishment Amenity	0	40		Located within unit
7	- Play Area	0	80		Not desirable
8	Consult Room	1	125	125	Family meetings; With computer; 5 seats @ 25 SF/seat; Ideal access from unit and waiting roo
9	Public Toilet; Single Occupancy	1	65	65	•
0	Drinking Fountain Alcove	1	5	5	Per codes
1	Subtotal			650	1008 gross ar
2					•
3 <b>1</b>	Triage / LDR / AP (8 Triage, 10 LDR's, & 8 AP)				
4	Triage/Exam Room (4 hour LOS) Includes one All Isolation	8	145	1,160	Handwashing sink; Space for frequently used supplies and fetal monitoring; Resuscitation capable; Use as Observation (CDU) (Mental Health, 24 Hour Urines);
5	Shared Patient Toilet/Shower	4	80	320	Locking technology; Located between 2 triage r
6	Anteroom (Triage Isolation)	1	70	70	
7	Dedicated Toilet/Tower (Isolation)	1	80	80	
8	Charting Sub-Stations	4	15	60	1 per 2 patient rooms
9	Antenatal Testing/Infusion Room	1	470	470	Scheduled NST (ambulatory) 2/hour + 2 infusio Ideally on same floor as MFM (ADC?) because patient will need ultrasound. Arrive at ADC (PSR).
0	- Recliner Bay	4	80		With fetal monitoring
1	- Nurse Charting	2	25		NST RN and Triage RN. Arrival into EPIC here
2	- Handwashing Sink	1	10		
3	- Nourishment Alcove	0	25		Provide if patient nourishment distant
4	- Supply Cart	1	25		IV Start
5	- Patient Toilet Room; Single Occupancy	1	65		
6	Private LDR	10	480	4,800	Includes toilet/shower: FGI requires a minimum
	One to be All Isolation				clear floor area of 325 square feet with a minim wall width at the head of the bed of 13 feet (2.2 2.10.3.2)
7	Isolation Ante Room (LDR and AP)	2	70	140	Provide direct access to patient room without going through anteroom
8	Private Patient Room (Antepartum/Bereavement) One to be All Isolation	8	320	2,560	All ADA toilet / shower rooms; Rooms to include computer for staff use and computer/data ports for family use, sleeper, and storage for family belongings; Locate PPE supply storage near entrance into each patient room
9	Charting Sub-Stations	9	15	135	Provide 1 per 2 patient rooms; Provisions for patient privacy
0	Handwashing Sink Alcoves - Corridor	4	10	40	Distributed along corridors
1	Family Sub-Wait Alcoves	2	65	130	For family to step outside patient room
2	Unit Secretary Station	1	70	70	Location with visual oversight of patients enteri unit; Connected to a team station (triage ideal); Armband printer
3	Downtime Computer Workstation	1	20	20	Printer, UPS; Unit Sec'y computer for downtime
4	Team Work Station Triage:	1	245	245	•

### MFCU - MATERNAL FETAL CARE UNIT TRIAGE (8 ROOMS), LDR (10 ROOMS), AP 8 ROOMS

			Unit		
F	Room or Space	Qty.	Area	Total	Planning Notes
35	- Charting Workstation	4	25		4 workstations @ 25 SF/workstation
36	- Charting Workstation/Enclave Room	0	50		No enclaves Triage, 1 enclave AP; Acoustic
37	- Handheld Equip. Storage / Recharging	1	15		Glucometers and Rover Phones
38	- Mobile Computer Docking	1	15		1 WOW Triage and 1 AP
39	- Office Equipment Alcove	1	25		<b>G</b>
40	- Document Deconstruction Cabinet	1	10		
41	- Pneumatic Tube Station	1	20		Desirable in Triage
42	- Fetal Monitor Station	1	40		Wall-mounted monitor(s)
43	- Electronic Census Board / Strips	1	10		( )
44	- Hydration Station	1	10		
45	Team Workroom (Triage)	1	125	125	Adjacent to team station; RNs, Residents, Med
46	- Charting Workstation	3	25		students, Attendees. Impromptu teaching 3 workstations @ 25 SF/workstation
40 47	- Open / Standing Space	3 1	50		
	- Office Equipment Alcove	0	25		For gathering during teaching
48 49	Code Cart Alcove Triage	1	25 15	15	Triage; Adult code cart only
43	Code Cart Alcove Mage	'	13	13	mage, Addit code cart only
50	Team Station AP:	1	275	275	
51	- Charting Workstation	4	25		4 workstations @ 25 SF/workstation
52	- Charting Workstation/Enclave Room	1	50		No enclaves Triage, 1 enclave AP; Acoustic
53	<ul> <li>Handheld Equip. Storage / Recharging</li> </ul>	1	15		Glucometers and Rover Phones
54	- Mobile Computer Docking	1	15		1 WOW Triage and 1 AP
55	- Office Equipment Alcove	1	25		
56	<ul> <li>Document Deconstruction Cabinet</li> </ul>	1	10		
57	- Fetal Monitor Station	1	40		Wall-mounted monitor(s)
58	- Electronic Census Board / Strips	1	10		
59	- Hydration Station	1	10		
60	Team Workroom (AP)	1	150	150	Adjacent to team station; RNs, Residents, Med students, Attendees. Impromptu teaching
61	- Charting Workstation	4	25		4 workstations @ 25 SF/workstation
62	- Open / Standing Space	1	50		For gathering during teaching
63	- Office Equipment Alcove	0	25		
64	Team Station (L & D)	1	420	420	
65	- Charting Workstation	6	25		6 workstations @ 25 SF/workstation
66	- Charting Workstation/Enclave Room	2	50		Acoustic Privacy
67	- Handheld Equip. Storage / Recharging	1	15		Glucometers and Rover Phones
68	- Mobile Computer Docking	1	15		
69	- Office Equipment Alcove	1	25		
70	- Document Deconstruction Cabinet	1	10		
71	- Pneumatic Tube Station	1	20		Desirable in LDR
72	- Tot Guard (Infant Security) Monitor	1	25		
73	- Fetal Monitor Station	1	40		Wall-mounted monitor(s). LDR may want 2 for visibility
74	- Electronic Census Board / Strips	1	10		. Colonity
75	- Hydration Station	1	10		
76	Virtual Nursing Enclave Room	1	50	50	Two monitors; Near LDR Team Station
77	Team Workroom (L & D	1	250	250	Adjacent to team station; RNs, Residents, Med students, Attendees. Impromptu teaching
78	- Charting Workstation	8	25		8 workstations @ 25 SF/workstation
79	- Open / Standing Space	1	50		For gathering during teaching
80	- Office Equipment Alcove	0	25		J Jg

### MFCU - MATERNAL FETAL CARE UNIT TRIAGE (8 ROOMS), LDR (10 ROOMS), AP 8 ROOMS

			Unit		
F	Room or Space	Qty.	Area	Total	Planning Notes
81	Code Cart Alcove	2	20	60	LOD and AD. Adult and Infant and corts nor
01	Code Cart Alcove	2	30	60	L&D and AP - Adult and Infant code carts per alcove near each team station
82	Team Multi-Purpose/Collaboration Room	1	340	340	For use by physicians, med students, residents,
	Education and Rounding. 3 Teams				nursing staff and/or ancillary staff; Ability to view
					fetal monitors; Potential family meetings. 10
83	- Charting Workstation	3	25		minute teaching sessions 3 workstations @ 25 SF/workstation
84	- Conference Table	8	25 25		Assumes seating for 8 @ 25 SF/seat
85	- Fetal Monitor Station	1	40		Wall-mounted monitor(s)
86	- Office Equipment Alcove	1	25		Trail mountou monitor(c)
87	Medication Room:	3	170	510	Locate a medication room convenient to triage
88	- Door / Vestibule	1	25		
89	- Work Counter w/Sink	1	25		
90	- U.C. Refrigerator	1	20		UC OK for LDR: Antepartum may need additiona
					refrig. for breast milk
91	- Computer Station	1	15		
92	- Automated Med Unit (AMU)	2	20		Main and auxiliary
93	- IV Cart	1	25		2' x 5' wire cart. Could be smaller in triage - verify with MM?
94	- Medication Return Bin	1	5		WILLI IVIIVI?
95	- Pharmacy Waste Receptacle	1	5		
96	- Biohazardous Waste Container	1	5		
97	- Waste Receptacle	1	5		
98	Clean Supply Room (Triage)	1	75	75	
99	- Door / Vestibule	1	25		
100	- Work Counter w/Sink	0	25		
101	- Supply Storage	2	25		Equivalent of 2 carts @ 2' X 5'
102	Clean Supply Room (L and D; AP)	2	155	310	
103	- Door / Vestibule	1	25		
104	- Work Counter w/Sink	0	25		
105	- Supply Storage	4	25		AP can have 3 carts @ 2'X5', L and D needs 4
106	- Equipment Holding	2	15		Cart with outlets on wall for continuous equipmen
107	Linen Cart & Blanket Warmer Alcove	3	40	120	charging requested
108	Soiled Workroom	1	135	135	
109	- Door / Vestibule	1	25		
110	- Work Counter w/Sink	1	25		
111	- U.C. Refrigerator/Freezer	0	10		
112	- Service Sink	0	10		May not be required; Any equipment rinsing?
113	- Biohazardous Waste Container	1	5		
114	- Trash Container	1	25		
115	- Soiled Linen Cart	1	25		
116	- Equipment Holding	2	15		Cart with outlets on wall for continuous equipmen
147	Linear Churte	_	40	40	charging requested
117	Linen Chute	1	10 10	10 10	
118 110	Trash Chute "Rose" Room	1	10 80	10 80	Counter sink proparation of habit after delivery
119	KOSE KOOIII	1	80	80	Counter, sink, preparation of baby after delivery; Appropriate environment for viewing by family after loss
120	Nourishment Room	1	100	100	4101 1000
	- Door / Vestibule	1	25		
121	Boot / Vedibale				

### MFCU - MATERNAL FETAL CARE UNIT TRIAGE (8 ROOMS), LDR (10 ROOMS), AP 8 ROOMS

			Unit		
ı	Room or Space	Qty.	Area	Total	Planning Notes
123	- Food Cart	0	25		
124	- Coffee Machine	1	10		
125	- Microwave	1	10		
126	- Ice Machine	0	10		Located in family pantry
127	- Refrigerator	1	20		Located in family parity
128	- Waste Receptacle	1	5		
129	- Recycle Container	1	5		
130	Family Pantry (Alcove)	1	40	40	May add additional if req'd; Ice & water dispenser,
150	ranny rantry (Alcove)	Į.	40	40	Coffee: Accessible to visitors
131	Dietary Tray Cart Storage	1	15	15	Off-stage location; Storage of dirty trays (1 cart stores 24 trays)
132	Point-of-Care Testing Alcove / Microscope	1	30	30	Handwashing sink; Located within from Triage
133	Equipment/Ultrasound Alcove	4	25	100	One for triage, 2 US and "Mobile Molly"
134	Medical Tank Storage (Fully & Empty)	2	10	20	Verify desired location
135	Warmer/Transporter Unit Alcove	1	50	50	Neonatal Transport; Adjacent to code cart in LDR
136	General Cart Alcove	3	15	45	Admission, Hemorrhage (near transportor and code cart),etc.
137	Equipment Storage (L & D)	1	200	200	0000 0011,000.
138	Equipment Storage (AP)	1	150	150	
139	Wheelchair / Stretcher Alcove	2	50	100	Each alcove includes 1 stretcher / 2 wheelchairs
140	Bed Storage Alcove	0	50	0	Verify based on overall plan for bed storage
141	Staff Toilets; Single Occupancy	2	65	130	
142	EVS Room	1	50	50	Mop basin, housekeeping cart, verify eyewash
143	EVS Paper Supplies	1	15	15	
144	<b>_</b>				
	Subtotal			14,280	22134 gross area
145				14,280	22134 gross area
145 146 (	C-section Suite (2 Operating Rooms)				
145 146 ( 147	C-section Suite (2 Operating Rooms) Family PPE	1	30	<b>14,280</b> 30	Cap, gown and boots for family members
145 146 147 148	C-section Suite (2 Operating Rooms) Family PPE - Clean Linen Storage	1	25		
145 146 ( 147 148 149	C-section Suite (2 Operating Rooms) Family PPE - Clean Linen Storage - Soiled Linen Hamper	1 1	25 5	30	Cap, gown and boots for family members Cart @ 2' X 5'
145 146 147 148 149 150	C-section Suite (2 Operating Rooms) Family PPE - Clean Linen Storage - Soiled Linen Hamper Control / Anesth Work: (Near C. Section)	1 1 1	25 5 195		Cap, gown and boots for family members Cart @ 2' X 5'  Outside edge of red line; Anesthesia workroom
145 146 147 148 149 150	C-section Suite (2 Operating Rooms)  Family PPE  - Clean Linen Storage  - Soiled Linen Hamper  Control / Anesth Work: (Near C. Section)  - Anesthesia Workstations	1 1 1 4	25 5 195 25	30	Cap, gown and boots for family members Cart @ 2' X 5'  Outside edge of red line; Anesthesia workroom 4 anesthesia workstations @ 25 SF/seat
145 146 147 148 149 150 151	C-section Suite (2 Operating Rooms)  Family PPE  - Clean Linen Storage  - Soiled Linen Hamper  Control / Anesth Work: (Near C. Section)  - Anesthesia Workstations  - Fetal Monitor Station	1 1 1 4 1	25 5 195 25 40	30	Cap, gown and boots for family members Cart @ 2' X 5'  Outside edge of red line; Anesthesia workroom
145 146 147 148 149 150 151 152 153	C-section Suite (2 Operating Rooms)  Family PPE  - Clean Linen Storage  - Soiled Linen Hamper  Control / Anesth Work: (Near C. Section)  - Anesthesia Workstations  - Fetal Monitor Station  - Electronic Census Board / Strips	1 1 1 4 1	25 5 195 25 40 10	30	Cap, gown and boots for family members Cart @ 2' X 5'  Outside edge of red line; Anesthesia workroom 4 anesthesia workstations @ 25 SF/seat
145 146 147 148 149 150 151 152 153 154	C-section Suite (2 Operating Rooms)  Family PPE  - Clean Linen Storage  - Soiled Linen Hamper  Control / Anesth Work: (Near C. Section)  - Anesthesia Workstations  - Fetal Monitor Station  - Electronic Census Board / Strips  - Handheld Equipment Storage	1 1 1 4 1 1	25 5 195 25 40 10	30	Cap, gown and boots for family members Cart @ 2' X 5'  Outside edge of red line; Anesthesia workroom 4 anesthesia workstations @ 25 SF/seat
145 146 147 148 149 150 151 152 153 154 155	C-section Suite (2 Operating Rooms)  Family PPE  - Clean Linen Storage  - Soiled Linen Hamper  Control / Anesth Work: (Near C. Section)  - Anesthesia Workstations  - Fetal Monitor Station  - Electronic Census Board / Strips  - Handheld Equipment Storage  - Recharging Alcove or WOW Storage	1 1 1 4 1 1 0 0	25 5 195 25 40 10 15	30	Cap, gown and boots for family members Cart @ 2' X 5'  Outside edge of red line; Anesthesia workroom 4 anesthesia workstations @ 25 SF/seat
145 146 147 148 149 150 151 152 153 154 155 156	C-section Suite (2 Operating Rooms)  Family PPE  - Clean Linen Storage  - Soiled Linen Hamper  Control / Anesth Work: (Near C. Section)  - Anesthesia Workstations  - Fetal Monitor Station  - Electronic Census Board / Strips  - Handheld Equipment Storage  - Recharging Alcove or WOW Storage  - Office Equipment Alcove	1 1 1 4 1 1 0 0	25 5 195 25 40 10 15 15	30	Cap, gown and boots for family members Cart @ 2' X 5'  Outside edge of red line; Anesthesia workroom 4 anesthesia workstations @ 25 SF/seat
145 146 147 148 149 150 151 152 153 154 155 156 157	C-section Suite (2 Operating Rooms)  Family PPE  - Clean Linen Storage  - Soiled Linen Hamper  Control / Anesth Work: (Near C. Section)  - Anesthesia Workstations  - Fetal Monitor Station  - Electronic Census Board / Strips  - Handheld Equipment Storage  - Recharging Alcove or WOW Storage  - Office Equipment Alcove  - Document Deconstruction Cabinet	1 1 1 4 1 1 0 0	25 5 195 25 40 10 15 15 25	30	Cap, gown and boots for family members Cart @ 2' X 5'  Outside edge of red line; Anesthesia workroom 4 anesthesia workstations @ 25 SF/seat Wall-mounted monitor
145 146 147 148 149 150 151 152 153 154 155 156 157 158	Family PPE - Clean Linen Storage - Soiled Linen Hamper Control / Anesth Work: (Near C. Section) - Anesthesia Workstations - Fetal Monitor Station - Electronic Census Board / Strips - Handheld Equipment Storage - Recharging Alcove or WOW Storage - Office Equipment Alcove - Document Deconstruction Cabinet - Pneumatic Tube Station	1 1 4 1 1 0 0 1	25 5 195 25 40 10 15 15 25 10	30 195	Cap, gown and boots for family members Cart @ 2' X 5'  Outside edge of red line; Anesthesia workroom 4 anesthesia workstations @ 25 SF/seat
145 146 147 148 149 150 151 152 153 154 155 156 157 158 159	C-section Suite (2 Operating Rooms)  Family PPE  - Clean Linen Storage  - Soiled Linen Hamper  Control / Anesth Work: (Near C. Section)  - Anesthesia Workstations  - Fetal Monitor Station  - Electronic Census Board / Strips  - Handheld Equipment Storage  - Recharging Alcove or WOW Storage  - Office Equipment Alcove  - Document Deconstruction Cabinet  - Pneumatic Tube Station  Code Cart Alcove	1 1 4 1 1 0 0 1 0	25 5 195 25 40 10 15 15 25 10 20 30	30 195	Cap, gown and boots for family members Cart @ 2' X 5'  Outside edge of red line; Anesthesia workroom 4 anesthesia workstations @ 25 SF/seat Wall-mounted monitor
145 146 147 148 149 150 151 152 153 154 155 156 157 158	Family PPE - Clean Linen Storage - Soiled Linen Hamper Control / Anesth Work: (Near C. Section) - Anesthesia Workstations - Fetal Monitor Station - Electronic Census Board / Strips - Handheld Equipment Storage - Recharging Alcove or WOW Storage - Office Equipment Alcove - Document Deconstruction Cabinet - Pneumatic Tube Station	1 1 4 1 1 0 0 1	25 5 195 25 40 10 15 15 25 10	30 195	Cap, gown and boots for family members Cart @ 2' X 5'  Outside edge of red line; Anesthesia workroom 4 anesthesia workstations @ 25 SF/seat Wall-mounted monitor
145 146 147 148 149 150 151 152 153 154 155 156 157 158 159 160	Family PPE - Clean Linen Storage - Soiled Linen Hamper Control / Anesth Work: (Near C. Section) - Anesthesia Workstations - Fetal Monitor Station - Electronic Census Board / Strips - Handheld Equipment Storage - Recharging Alcove or WOW Storage - Office Equipment Alcove - Document Deconstruction Cabinet - Pneumatic Tube Station Code Cart Alcove C-Section / Delivery Room	1 1 1 4 1 1 0 0 1 0 1 0 2	25 5 195 25 40 10 15 15 25 10 20 30 525	30 195 0 1,050	Cap, gown and boots for family members Cart @ 2' X 5'  Outside edge of red line; Anesthesia workroom 4 anesthesia workstations @ 25 SF/seat Wall-mounted monitor  Desirable  Ability to resuscitate up to 2 infants; FGI requires a minimum clear floor area of 440 square feet with a minimum clear dimension of 16 feet. The infant resuscitation space in the cesarean delivery room shall have a minimum clear floor area of 80 square feet (2.2-2.10.11.1)
145 146 147 148 149 150 151 152 153 154 155 156 157 158 159	C-section Suite (2 Operating Rooms)  Family PPE  - Clean Linen Storage  - Soiled Linen Hamper  Control / Anesth Work: (Near C. Section)  - Anesthesia Workstations  - Fetal Monitor Station  - Electronic Census Board / Strips  - Handheld Equipment Storage  - Recharging Alcove or WOW Storage  - Office Equipment Alcove  - Document Deconstruction Cabinet  - Pneumatic Tube Station  Code Cart Alcove	1 1 1 4 1 1 0 0 1 0 1 0 2	25 5 195 25 40 10 15 15 25 10 20 30	30 195	Cap, gown and boots for family members Cart @ 2' X 5'  Outside edge of red line; Anesthesia workroom 4 anesthesia workstations @ 25 SF/seat Wall-mounted monitor  Desirable  Ability to resuscitate up to 2 infants; FGI requires a minimum clear floor area of 440 square feet with a minimum clear dimension of 16 feet. The infant resuscitation space in the cesarean delivery room shall have a minimum clear floor area of 80 square feet (2.2-2.10.11.1)  Shared between 2 rooms
145 146 147 148 149 150 151 152 153 154 155 156 157 158 159 160	Family PPE - Clean Linen Storage - Soiled Linen Hamper Control / Anesth Work: (Near C. Section) - Anesthesia Workstations - Fetal Monitor Station - Electronic Census Board / Strips - Handheld Equipment Storage - Recharging Alcove or WOW Storage - Office Equipment Alcove - Document Deconstruction Cabinet - Pneumatic Tube Station Code Cart Alcove C-Section / Delivery Room	1 1 1 4 1 1 0 0 1 0 1 0 2	25 5 195 25 40 10 15 15 25 10 20 30 525	30 195 0 1,050	Cap, gown and boots for family members Cart @ 2' X 5'  Outside edge of red line; Anesthesia workroom 4 anesthesia workstations @ 25 SF/seat Wall-mounted monitor  Desirable  Ability to resuscitate up to 2 infants; FGI requires a minimum clear floor area of 440 square feet with a minimum clear dimension of 16 feet. The infant resuscitation space in the cesarean delivery room shall have a minimum clear floor area of 80 square feet (2.2-2.10.11.1)

### MFCU - MATERNAL FETAL CARE UNIT TRIAGE (8 ROOMS), LDR (10 ROOMS), AP 8 ROOMS

			Unit		
F	Room or Space	Qty.	Area	Total	Planning Notes
164	- Enclosed Patient Room	3	130		Accessible from LDR corridor; Includes space for isolette; Handwashing sink
165	- Staff Workstation	2	25		Consider decentralized charting alcoves - layout dependent
166	- Office Equipment Alcove	1	25		acpondon
167	- Clean Linen Storage/Blanket Warmer	1	40		
168	- Supply Storage	1	25		Allowance
169	- Dedicated Patient Toilet	1	65		Bed pan flushing to be provided
170	- Soiled Holding/ Hopper	0	70		Not required if bed pan flusing device on toilet
171	Clean Core	1	250	250	Total Trays - 20; Supplies; Nursing Omnicell/UC Refrig; Fiberoptic Airway Cart, Infant Warmer, Blanket/Fluid Warmer, Glideslope, Rapid Resus Supplies; ABG on pole; Countertop Rotam (coag
172	Anesthesia Supplies	1	165	165	
173	- Door / Vestibule	1	25		
174	- Work Counter w/Sink	1	25		
175	- U.C. Refrigerator	0	10		
176	- Computer Station	1	15		
177	- Mobile Cart	1	20		Omnicell supply restocking
178	- IV Cart	1	25		2' x 5' wire cart
179	Equipment/Anesthesia Machine Parking	2	20		Portable monitor (2), anesthesia machine, etc
180	- Medication Return Bin	1	5		
181	- Biohazardous Waste Container	1	5		
182	- Waste Receptacle	1	5		
183	Soiled Workroom	1	150	150	
184	- Door / Vestibule	1	25		
185	- Work Counter w/Sink	1	25		
186	- U.C. Refrigerator	0	10		
187	- Service Sink	0	10		May not be required; Any equipment rinsing? Anticipate bedpan flushing device in patient toilet rooms.
188	- Biohazardous Waste Container	1	5		
189	- Trash Container	1	25		
190	- Soiled Linen Cart	1	25		
191	- Equipment Holding	2	15		Cart with outlets on wall for continuous equipmer charging requested
192	- Neptune Docking Station	1	15		
193	Medical Tank Storage (Fully & Empty)	1	10	10	Assume corridor based
194	Equipment Storage	1	150	150	Floor space for equipment and cart with outlets of wall for continuous equipment charging requeste
195	EVS Floor Cleaning Equipment	1	70	70	Floor cleaning equipment storage
196	EVS Room	1	50	50	Mop basin, housekeeping cart, verify eyewash
197	EVS Paper Supplies	0	15	0	Paper supplies stored in LDR closet
198	Subtotal			2,800	
199					
	Administrative / Staff		440	440	
201	Office, Clinical Director	1	110	110	B
202	Office, Medical Director	1	110	110	Requested location on unit
203	Office, Assist. Clinical Directors, Patient Flow Coordinator Office, Educators	3	50	150	Assume 3 workstations @ 50 SF/workstation in shared office
204	Office, Educators	2	130	260	Includes 2 workstations @ 50 SF and 30 SF allowance for storage

## MFCU - MATERNAL FETAL CARE UNIT TRIAGE (8 ROOMS), LDR (10 ROOMS), AP 8 ROOMS

			Unit		
ı	Room or Space	Qty.	Area	Total	Planning Notes
205	Workstation, Transitional Case Manager	1	50	50	
206	Workstation, Clinical Operations	1	50	50	
207	Automated Dispensing Units - Scrubs	2	35	70	Cintas; Quantity to be determined
208	Female Locker Room	1	820	820	omas, quantity to 20 ustommed
209	- Coat Closet	0	20	020	
210	- Staff Locker Alcove	130	5		Based on "Z" locker configuration; 51 female providers
211	- Toilet Room; Multi-Stall	1	170		Allowance; Assumes 3 toilets/3 sinks
212	Male Locker Room	1	265	265	
213	- Coat Closet	0	20		
214	- Staff Locker Alcove	40	5		Based on "Z" locker configuration; 10 male
215	- Toilet Room; Single Occupancy	1	65		Allowance; Assumes 3 toilets/3 sinks
216	Private Changing/Toilet	1	115	115	
217	- Locker Alcove	2	5		Based on "Z" locker configuration
218	- Changing Space	1	40		
219	- Toilet Room; Single Occupancy	1	65		
220	Lounge	1	280	280	
221	- Table Seating Area	8	25		8 seats @ 25 SF/seat
222	- Pantry	1	70		Counter w/sink, Coffee, MW, Refrig (2)
223	- Trash Container	1	5		
224	- Recycle Container	1	5		
225	Staff Respite Room	1	80	80	
226	Staff Lactation Room	1	80	80	Handwashing sink and counter
227	On-Call Suite:	1	480	480	
228	- On-Call Room	4	80		Includes anesthesia; Additional attending on-call rooms to be located in Tower A
229	- On-Call Toilet/Shower Room	2	80		Single occupancy
230 231	Subtotal			2,920	4526 gross are
232 <b>I</b>	nfrastructure				Layout Dependent
233	TR Room	1	220	220	Assume one per floor
234	Electrical Room	2	120	240	Verify size
235	Subtotal			460	713 gross are
236					
237	Гotal Net Area			21,110 🗅	DNSF
238 I	Net to Gross Factor			1.55	
239 I	Departmental Gross Area			32,721 D	OGSF

#### MOTHER INFANT UNIT (MIU) POSTPARTUM (25 BEDS)

			Unit		
F	Room or Space	Qty.	Area	Total	Planning Notes
	Reception / Public Support	1	220	220	
2 3	Waiting Room: - Seats	1 6	230 20	230	6 seats @ 20 SE/seat
4	- Wheelchair	1	25		6 seats @ 20 SF/seat Wheelchair or stroller allowance
5	- TV	1	25 5		Wheelchail of Stroller allowance
6	- Pantry / Nourishment Amenity	0	40		On unit and accessible to visitors; Ice & water
U		U	40		dispenser, Coffee
7	- Play Area	1	80		Requested
8	Consult Room	0	125	0	With computer; 5 seats @ 25 NSF/seat
9	Public Toilets, Single Occupancy	1	65	65	
10	Drinking Fountain Alcove	1	5	5	Per codes
11	Subtotal			300	465 gross area
12 13 <b>•</b>	Post-Partum Unit (25 Beds)				3 couplets per RN
14	Private Patient Room	23	320	7,360	Includes toilet/shower: Rooms to include:
17	One Room to be used as GYN Procedure Room	20	320	7,000	computer for staff use and computer/data ports for family use, sleeper and storage for family belongings; Locate PPE supply storage near entrance into each patient room
15	Bariatric Patient Room	0	360	0	Will not be provided
16	Isolation Private Patient Room	2	320	640	Infection Prevention to confirm if more negative pressure rooms are required
17	Patient Anteroom, Isolation	2	70	140	Desirable; Option to put temporary anteroom area in to create ante room if pandemic mode?  Ideal if anteroom "to the side" with dual entrance
18	Charting Sub-Stations	13	15	195	Located between two patient rooms
19	Handwashing Sink Alcoves - Corridor	4	10	40	Distributed along corridors
20	Family Sub-Wait Alcoves	2	65	130	For family to step outside patient room
21	Unit Secretary Station	1	70	70	Location with visual oversight of patients entering unit; Connected to primary team station with provider and collaboration rooms
22	Downtime Computer Workstation	1	20	20	Printer, UPS; Unit Sec'y computer for downtime
23	Virtual Nursing Enclave Room	1	50	50	Two monitors; At station without unit sec'y
24	Team Work Station:	2	430	860	
25	- Staff Workstation	6	25		6 workstations @ 25 SF/workstation
26	- Staff Workstation/Enclave Room	2	50		Acoustic privacy
27	- Handheld Equip. Storage / Recharging	1	15		Glucometers and Rover Phones; Some charging may be wall mounted.
28	- Mobile Computer Docking	3	15		
29	- Office Equipment Alcove	1	25		
30	- Document Deconstruction Cabinet	1	10		
31	- Infant Security (Tot Guard) Workstation	1	25		
32	- Fetal Monitor Station	1	40		Wall-mounted monitor(s)
33	- Electronic Census Board / Strips	1	10		
34	- Hydration Station	1	10		
35	Pneumatic Tube Station	1	20	20	Likely one on unit near Unit Secretary
36	Code Cart Alcove	2	30	60	Adult and infant cart per alcove;1 set per 12 beds

#### MOTHER INFANT UNIT (MIU) POSTPARTUM (25 BEDS)

			Unit		
R	oom or Space	Qty.	Area	Total	Planning Notes
37	Provider Team Workroom	2	200	400	Adjacent to 1 team station; Residents, Med
					students, Attendees. Impromptu teaching
38	- Charting Workstation	6	25	150	6 workstations @ 25 SF/workstation
39	- Open / Standing Space	1	50		For gathering during teaching
40	- Office Equipment Alcove	0	25		
41	Team Huddle/Collaboration Room	1	370	370	Close to one of the team station; Night shift base on L and D; round on PP. OB team comes early AM but stay on L and D. Peds 3 residents, 2
42	- Charting Workstation	4	25		students, and attendings 4 workstations @ 25 SF/workstation
43	- Conference Table	8	25		Can be used for family meetings
44	- Fetal Monitor Station	1	40		Wall-mounted monitor(s)
45	- Office Equipment Alcove	1	25		Wall-Modified Monitor(3)
46	- Whiteboard	1	25 5		Wall mounted
47	Subtot	-	~ <u> </u>	10,505	16283 gross area
48	Subtot	aı		10,303	10203 gross area
	/ell Baby Holding Nursery				Directly connected to one of the team station
50	Scrub Sink Alcove	1	15	15	Located at entrance into nursery
51	Nursery Bassinets	6	25	150	One of 6 positions will be set up for resuscitation
52	Isolation Private Patient Room	0	130	0	Infants requiring AII Isolation will remain with the mother in the PP room or will be housed in an AII Isolation room in the NICU
53	Handwashing Sink	1	10	10	iodation room in the Mice
54	Nurse / Staff Work:	2	25	50	2 computer workstations @ 25 SF/workstation
55	Biohazardous Waste Container	1	5	5	·
56	Waste Receptacle	1	5	5	
57	Infant Nutrition Alcove:	1	35	35	
58	- Work Counter w/Sink	1	25		
59	- U.C. Refrigerator Breast Milk	1	10		
60	Audiology Testing Equipment	1	20	20	
61	Exam / Circumcision Room	1	140	140	Handwashing Sink, Countertop Omnicell, Circ Tray Storage, Computer; Near Blanket Warmer
62	Clean Supplies and Linen Alcove	1	40	40	
63	- Supply Storage	1	25		2 X 5 wire cart
64	- Linen Storage	0	25		2 X 5 wire cart
65	- Blanket Warmer	1	15		
66	Soiled Holding Allowance	0	0	0	
67	- Biohazardous Waste Container	0	5		
68	- Trash Container	0	25		
69	- Soiled Linen Cart	0	25		
70	- Equipment Holding	0	15		
71	Subtot	al	_	470	729 gross area
72					
73	Clinical Support				
74	Medication Room:	2	170	340	
75	- Door / Vestibule	1	25		

#### MOTHER INFANT UNIT (MIU) POSTPARTUM (25 BEDS)

			Unit		
F	Room or Space	Qty.	Area	Total	Planning Notes
76	- Work Counter w/Sink	1	25		
70 77	- VUIK Counter Wishik - U.C. Refrigerator	1	25 20		Allowance for floor refrigerator for vaccines
78	- Computer Station	1	20 15		Anomalice for floor remigerator for vaccines
70 79	- Automated Med Unit (AMU)	2	20		Omnicell: Main and Auxiliary
80	- IV Cart	1	25		2' x 5' wire cart
81	- Medication Return Bin	1	5		2 A O WING GOTT
82	- Pharmacy Waste Receptacle	1	5		
83	- Biohazardous Waste Container	1	5		
84	- Waste Receptacle	1	5		
85	Clean Supply Room	2	155	310	
86	- Door / Vestibule	1	25		
87	- Work Counter w/Sink	0	25		
88	- Supply Storage	0	15		Track system, wire cart or automated supply dispenser (single)
89	- Supply Storage	4	25		2' X 5' wire cart
90	- Blanket and Fluid Warmer	0	15		
91	- Equipment Holding	2	15		Cart with outlets on wall for continuous equipment charging requested
92	Medical Tank Storage (Fully & Empty)	2	10	20	
93	Linen Cart & Blanket Warmer Alcove	2	40	80	
94	Soiled Workroom	1	135	135	
O.E.	Door (Montibula	4	05		
95 06	- Door / Vestibule Work Counter w/Sink	1	25 25		
96 07	- Work Counter w/Sink	1	25 10		Not required: Anticipate hadnes flushing device
97	- Service Sink	0	10		Not required; Anticipate bedpan flushing device in patient toilet rooms.
98	- Biohazardous Waste Container	1	5		
99	- Trash Container	1	25		
100	- Soiled Linen Cart	1	25 45		Out with and to an well for an Constant
101	- Equipment Holding	2	15	40	Cart with outlets on wall for continuous equipment charging requested
102	Linen Chute	1	10 10	10	
103	Trash Chute	1	10 100	10	Family access permitted
104 105	Nourishment Room - Door / Vestibule	1 1	100 25	100	Family access permitted
105	- Work Counter w/Sink	1	25 25		Snack storage; Par levels will be restocked every
					24 hours.
107	- Food Cart	0	25		
108	- Coffee Machine	1	10 10		
109	- Microwave	1	10 10		
110	- Ice Machine	0	10 20		
111	- Refrigerator	1	20 5		
112 113	<ul><li>Recycle Container</li><li>Waste Receptacle</li></ul>	1	5 5		
113	- vvasie neceptacie	1	5		

#### MOTHER INFANT UNIT (MIU) POSTPARTUM (25 BEDS)

	Room or Space	Qty.	Unit Area	Total	Planning Notes
ľ	Coom or Space	Qty.	Alea	IOlai	Fiailing Notes
114	Family Pantry (Alcove)	1	50	50	Ice & water dispenser, coffee; Accessible to visitors. UC refrigerator for family use. Microwave (standardize outside)
115	Dietary Tray Cart Storage (Alcove)	1	15	15	Off-stage location; Storage of dirty trays (1 cart stores 24 trays)
116	Equipment Storage	1	200	200	FGI requires a room or alcove—sized to provide a minimum of 10 square feet per bed (2.1-2.8.13.2).
117	Cart Alcove	2	15	30	
118	Portable Equipment Alcove	1	50	50	
119	Respiratory Therapy Storage	0	80	0	Supply storage located in Clean Holding
120	Wheelchair / Stretcher Alcove	2	50	100	Each alcove includes 1 stretcher / 2 wheelchairs; 1 per 12 beds
121	Bed Storage Alcove	0	50	0	Verify based on overall plan for bed storage
122	EVS Room	1	50	50	Mop basin, housekeeping cart, verify eyewash
123	EVS Paper Supplies	1	15	15	
124 125	Subtotal			1,515	2348 gross area
126 🖊	Administrative / Staff				
127	Office, Clinical Director	1	110	110	
128	Office, Medical Director	1	110	110	Shared (2 Med Directors)
129	Office, Nursing Assistant Clinical Director	2	50	100	Assumes 2 workstations @ 50 SF each in shared office
130	Workstation, Perinatal Safety Nurse	1	50	50	
131	Office, Educator	1	80	80	Includes workstation @ 50 SF and 30 SF allowance for storage
132	Workstation, Lactation Specialist	3	50	150	3 Lactation consultants: Will use MFM consult space for OP visits
133	Lactation/Shared Storage Allowance	4	15	60	File cabinet allowance Books, supplies etc.
134	Workstation, Transitional Case Manager	1	50	50	
135	Workstation, Flex	1	50	50	
136	Workstation, Birth Certificate Coordinator	1	50	50	Acoustic privacy (rapid data entry), printer/scanner access
137	Workstation, Hearing Screening	1	50	50	
138	Provider/Staff Lounge/Locker Room	1	450	450	
139	- Table Seating Area	8	25		Seating for 8 @ 25 SF/seat
140	- Pantry	1	70		Counter w/sink, Coffee, MW, Refrig
141	- Trash Container	1	5		
142	- Recycle Container	1	5		
143	- Coat Closet	1	20		
144	- Staff Locker Alcove	75	2		50 staff, plus peds plus OB; Three tier locker units
145	Staff Toilets	2	65	130	Distributed on unit
146	Staff Respite Room	1	80	80	
147	Staff Lactation Room	1	80	80	Handwashing sink, counter.
148	On-Call Suite:	1	400	400	
149	- On-Call Room	3	80		Verify if peds only
150	- On-Call Toilet/Shower Room	2	80		Single occupancy
				,	

MOTHER INFANT UNIT (MIU) POSTPARTUM (25 BEDS)

				Unit			
ı	Room or Space		Qty.	Area	Total	Planning Notes	
151 152		Subtotal			2,000		3100 gross area
153	nfrastructure						
154	TR Room		1	220	220	Assume one per floor	
155	Electrical Room		2	120	240	Verify size	
156		Subtotal			460		713 gross area
157							
158							
159	Total Net Area				15,250 E	NSF	
160	Net to Gross Factor				1.55		
161	Departmental Gross Area				23,638 E	GSF	

# perTowerA\50\_A\_Deliver\00\_Current Drawings\2023-0719\_AreaPlans NEONATAL ICU (36 POSITIONS)

			Unit		
ı	Room or Space	Qty.	Area	Total	Comments
1	Reception / Public Support				
2	Family Lounge (Ronald McDonald)	1	690	690	Located off-unit. A/V based communication with team station
3	- Seats	10	20		10 seats @ 20 SF/seat
4	- Wheelchair	1	25		Floor space allowance
5	- TV	1	5		
6	- Pantry/Nourishment Amenity	1	40		Ice & water dispenser, Coffee; Accessible to visitors
7	- Table w/ Chairs	3	100		4 seats @ 25 SF/seat per table; 3 tables
8	Family Washer / Dryer	1	80		Requested
9	- Play Zone	1	40		Small pediatric table and chairs
10	Consult Room	1	125	125	With computer; 5 seats @ 25 SF/seat. Request doors to unit and family lounge
11	Family Toilet/Shower	2	80	160	Convenient to family lounge
12	Drinking Fountain Alcove	1	5	5	Verify based on codes; water provided at family pantry
13	Scrub Vestibule:	1	35	35	Near staff station. (Handwashing education).  Provide surface/hook for personal belongings while scrubbing
14	- Counter/PPE Storage	1	10		Counter for purse; storage for masks, etc.
15	- Scrub Sink	1	25		
16	Subtotal			1,015	1573 gross area
17					
18	Neonatal Intensive Care Unit /36 Infant Care D	ositions)			Families do not want to be ISOI ATED
18 <b>I</b>	Neonatal Intensive Care Unit (36 Infant Care P	ositions)			Families do not want to be ISOLATED. TEAMWORK for staff important (staff accessible to
18 <b>I</b>	Neonatal Intensive Care Unit (36 Infant Care P Private Patient Room	ositions) 22	200	4,400	TEAMWORK for staff important (staff accessible to Private rooms with 180 SF CFA; Rooms to include: computer for staff use and computer/data ports for family use, sink, sleeper & personal belonging storage for families. Breast Milk
			200	4,400 2,160	TEAMWORK for staff important (staff accessible to Private rooms with 180 SF CFA; Rooms to include: computer for staff use and computer/data ports for family use, sink, sleeper & personal
19	Private Patient Room	22			Private rooms with 180 SF CFA; Rooms to include: computer for staff use and computer/data ports for family use, sink, sleeper & personal belonging storage for families. Breast Milk Refrigerator desirable per infant. TPN Bin (pharmaceutical waste) disposal 150 SF CFA; Bays to include: computer for staff use and computer / data ports for family use, sleeper, & personal belonging storage for families
19	Private Patient Room	22			Private rooms with 180 SF CFA; Rooms to include: computer for staff use and computer/data ports for family use, sink, sleeper & personal belonging storage for families. Breast Milk Refrigerator desirable per infant. TPN Bin (pharmaceutical waste) disposal 150 SF CFA; Bays to include: computer for staff use and computer / data ports for family use, sleeper, & personal belonging storage for families Provide ability to accommodate twins FGI requires that an All room shall be provided in the NICU (2.2-2.9.4.2); Rooms to include:
19	Private Patient Room  Three-Walled Bay	12	180	2,160	Private rooms with 180 SF CFA; Rooms to include: computer for staff use and computer/data ports for family use, sink, sleeper & personal belonging storage for families. Breast Milk Refrigerator desirable per infant. TPN Bin (pharmaceutical waste) disposal 150 SF CFA; Bays to include: computer for staff use and computer / data ports for family use, sleeper, & personal belonging storage for families Provide ability to accommodate twins FGI requires that an All room shall be provided in the NICU (2.2-2.9.4.2); Rooms to include: computer for staff use and computer/data ports for family use, sink, sleeper & personal belonging storage for families. Breast Milk Refrigerator
19	Private Patient Room  Three-Walled Bay	12	180	2,160	Private rooms with 180 SF CFA; Rooms to include: computer for staff use and computer/data ports for family use, sink, sleeper & personal belonging storage for families. Breast Milk Refrigerator desirable per infant. TPN Bin (pharmaceutical waste) disposal 150 SF CFA; Bays to include: computer for staff use and computer / data ports for family use, sleeper, & personal belonging storage for families Provide ability to accommodate twins FGI requires that an All room shall be provided in the NICU (2.2-2.9.4.2); Rooms to include: computer for staff use and computer/data ports for family use, sink, sleeper & personal belonging storage for families. Breast Milk Refrigerator Desirable per infant. TPN Bin (pharmaceutical Required per NJ Hospital Code; Verify with
19 20 21	Private Patient Room  Three-Walled Bay  Isolation Patient Room	12	180 200	2,160 400	Private rooms with 180 SF CFA; Rooms to include: computer for staff use and computer/data ports for family use, sink, sleeper & personal belonging storage for families. Breast Milk Refrigerator desirable per infant. TPN Bin (pharmaceutical waste) disposal 150 SF CFA; Bays to include: computer for staff use and computer / data ports for family use, sleeper, & personal belonging storage for families Provide ability to accommodate twins FGI requires that an All room shall be provided in the NICU (2.2-2.9.4.2); Rooms to include: computer for staff use and computer/data ports for family use, sink, sleeper & personal belonging storage for families. Breast Milk Refrigerator Desirable per infant. TPN Bin (pharmaceutical Required per NJ Hospital Code; Verify with recent codes and Hospital's Infection Prevention Provide charting station with 2 computers per two infant rooms/bays. Include docking station for
19 20 21	Private Patient Room  Three-Walled Bay  Isolation Patient Room  Patient Anteroom, Isolation	22 12 2	180 200 70	2,160 400	Private rooms with 180 SF CFA; Rooms to include: computer for staff use and computer/data ports for family use, sink, sleeper & personal belonging storage for families. Breast Milk Refrigerator desirable per infant. TPN Bin (pharmaceutical waste) disposal 150 SF CFA; Bays to include: computer for staff use and computer / data ports for family use, sleeper, & personal belonging storage for families Provide ability to accommodate twins FGI requires that an AII room shall be provided in the NICU (2.2-2.9.4.2); Rooms to include: computer for staff use and computer/data ports for family use, sink, sleeper & personal belonging storage for families. Breast Milk Refrigerator Desirable per infant. TPN Bin (pharmaceutical Required per NJ Hospital Code; Verify with recent codes and Hospital's Infection Prevention Provide charting station with 2 computers per two infant rooms/bays. Include docking station for glucometer Assumes 1 handwashing station for 4 infant "bays" (within 20' of infant) and 4 additional
20 21 22 23 24	Private Patient Room  Three-Walled Bay  Isolation Patient Room  Patient Anteroom, Isolation  Charting Sub-Stations/POC Glucometer  Handwashing Sink Alcoves - Corridor	22 12 2 18 6	180 200 70 20 10	2,160 400 140 360 60	Private rooms with 180 SF CFA; Rooms to include: computer for staff use and computer/data ports for family use, sink, sleeper & personal belonging storage for families. Breast Milk Refrigerator desirable per infant. TPN Bin (pharmaceutical waste) disposal 150 SF CFA; Bays to include: computer for staff use and computer / data ports for family use, sleeper, & personal belonging storage for families Provide ability to accommodate twins FGI requires that an All room shall be provided in the NICU (2.2-2.9.4.2); Rooms to include: computer for staff use and computer/data ports for family use, sink, sleeper & personal belonging storage for families. Breast Milk Refrigerator Desirable per infant. TPN Bin (pharmaceutical Required per NJ Hospital Code; Verify with recent codes and Hospital's Infection Prevention Provide charting station with 2 computers per two infant rooms/bays. Include docking station for glucometer Assumes 1 handwashing station for 4 infant "bays" (within 20' of infant) and 4 additional stations distributed along corridor
19 20 21 22 23	Private Patient Room  Three-Walled Bay  Isolation Patient Room  Patient Anteroom, Isolation  Charting Sub-Stations/POC Glucometer	22 12 2 2 18	180 200 70 20	2,160 400 140 360	Private rooms with 180 SF CFA; Rooms to include: computer for staff use and computer/data ports for family use, sink, sleeper & personal belonging storage for families. Breast Milk Refrigerator desirable per infant. TPN Bin (pharmaceutical waste) disposal 150 SF CFA; Bays to include: computer for staff use and computer / data ports for family use, sleeper, & personal belonging storage for families Provide ability to accommodate twins FGI requires that an All room shall be provided in the NICU (2.2-2.9.4.2); Rooms to include: computer for staff use and computer/data ports for family use, sink, sleeper & personal belonging storage for families. Breast Milk Refrigerator Desirable per infant. TPN Bin (pharmaceutical Required per NJ Hospital Code; Verify with recent codes and Hospital's Infection Prevention Provide charting station with 2 computers per two infant rooms/bays. Include docking station for glucometer Assumes 1 handwashing station for 4 infant "bays" (within 20' of infant) and 4 additional

# perTowerA\50\_A\_Deliver\00\_Current Drawings\2023-0719\_AreaPlans NEONATAL ICU (36 POSITIONS)

			Unit		
F	Room or Space	Qty.	Area	Total	Comments
27	Downtime Computer Workstation	1	20	20	Printer, UPS; Unit Sec'y computer for downtime
28	Virtual Nursing Enclave Room	1	50	50	Two monitors; At station without unit sec'y
29	Team Work Station:	3	405	1,215	Supports 12 infant positions; One station near unit secretary. Verify desire for fetal monitor/LDR status
30	- Staff Workstation	6	25		6 workstations @ 25 SF/Station
31	- Staff Workstation / Enclave Room	2	50		Acoustic privacy
32	- Handheld Equip. Storage / Recharging	1	15		Rover Phones; Oto/Ophthalmoscope
33	- Mobile Computer Docking	3	15		
34	- Office Equipment Alcove	1	25		
35	- Document Deconstruction Cabinet	1	10		
36	- Infant Security (Tot Guard) Workstation	1	25		Verify if 1 at Unit Sec'y or at each team station
37	- Telemetry Monitor Station	1	25		
38	Hydration Station	1	10		
39	Pneumatic Tube Station	1	20	20	Likely one on unit near Unit Secretary
40	Code Cart Alcove	3	15	45	Quantity Layout Dependent
41	Provider Workroom	3	205	615	Two team provider model. Locate adjacent to team station; For use by physicians, NPs, residents, med students, and/or ancillary staff
42	- Charting Workstation	6	25		6 workstations @ 25 SF/Station
43	- Conference Table	0	25		Will use conference room
44	- Gathering Floor Space	1	50		Informal teaching
45	- Office Equipment Alcove	0	25		
46	- Whiteboard	1	5		Wall mounted; whiteboard above computers too
47	Subtotal			9,750	15113 gross area
48					
10					
43	Shared Clinical Support				
50	Admission Cart Alcove	3	15	45	One cart per alcove. Back up cart centrally
50 51	Admission Cart Alcove Medication Room or Alcove:	3	170	45 510	One cart per alcove. Back up cart centrally
50 51 52	Admission Cart Alcove  Medication Room or Alcove:  - Door / Vestibule		170 25		One cart per alcove. Back up cart centrally
50 51 52 53	Admission Cart Alcove Medication Room or Alcove: - Door / Vestibule - Work Counter w/Sink	3	170 25 25		One cart per alcove. Back up cart centrally
50 51 52 53 54	Admission Cart Alcove Medication Room or Alcove: - Door / Vestibule - Work Counter w/Sink - Refrigerator	3 1 1 1	170 25 25 20		
50 51 52 53 54 55	Admission Cart Alcove Medication Room or Alcove: - Door / Vestibule - Work Counter w/Sink - Refrigerator - Computer Station	3 1 1 1	170 25 25 20 15		May not need. TBD
50 51 52 53 54 55 56	Admission Cart Alcove Medication Room or Alcove: - Door / Vestibule - Work Counter w/Sink - Refrigerator - Computer Station - Automated Med Unit (AMU)	3 1 1 1 1 2	170 25 25 20 15 20		May not need. TBD May only need 1. To be determined
50 51 52 53 54 55 56 57	Admission Cart Alcove Medication Room or Alcove: - Door / Vestibule - Work Counter w/Sink - Refrigerator - Computer Station - Automated Med Unit (AMU) - IV Cart	3 1 1 1 1 2 1	170 25 25 20 15 20 25		May not need. TBD
50 51 52 53 54 55 56 57	Admission Cart Alcove Medication Room or Alcove: - Door / Vestibule - Work Counter w/Sink - Refrigerator - Computer Station - Automated Med Unit (AMU) - IV Cart - Medication Return Bin	3 1 1 1 1 2 1	170 25 25 20 15 20 25 5		May not need. TBD May only need 1. To be determined
50 51 52 53 54 55 56 57 58 59	Admission Cart Alcove Medication Room or Alcove: - Door / Vestibule - Work Counter w/Sink - Refrigerator - Computer Station - Automated Med Unit (AMU) - IV Cart - Medication Return Bin - Pharmacy Waste	3 1 1 1 1 2 1 1	170 25 25 20 15 20 25 5		May not need. TBD May only need 1. To be determined
50 51 52 53 54 55 56 57 58 59	Admission Cart Alcove Medication Room or Alcove:  - Door / Vestibule  - Work Counter w/Sink  - Refrigerator  - Computer Station  - Automated Med Unit (AMU)  - IV Cart  - Medication Return Bin  - Pharmacy Waste  - Biohazardous Waste Container	3 1 1 1 1 2 1 1 1	170 25 25 20 15 20 25 5 5		May not need. TBD May only need 1. To be determined
50 51 52 53 54 55 56 57 58 59 60 61	Admission Cart Alcove Medication Room or Alcove:  - Door / Vestibule  - Work Counter w/Sink  - Refrigerator  - Computer Station  - Automated Med Unit (AMU)  - IV Cart  - Medication Return Bin  - Pharmacy Waste  - Biohazardous Waste Container  - Waste Receptacle	3 1 1 1 2 1 1 1	170 25 25 20 15 20 25 5 5	510	May not need. TBD  May only need 1. To be determined 2' x 5' wire cart
50 51 52 53 54 55 56 57 58 59 60 61 62	Admission Cart Alcove Medication Room or Alcove:  - Door / Vestibule  - Work Counter w/Sink  - Refrigerator  - Computer Station  - Automated Med Unit (AMU)  - IV Cart  - Medication Return Bin  - Pharmacy Waste  - Biohazardous Waste Container  - Waste Receptacle Bottle Cleaning Alcove	3 1 1 1 2 1 1 1 1 1 3	170 25 25 20 15 20 25 5 5 5		May not need. TBD May only need 1. To be determined 2' x 5' wire cart  Alcoves can be used by parents. Quantity layout dependent
50 51 52 53 54 55 56 57 58 59 60 61 62	Admission Cart Alcove Medication Room or Alcove:  - Door / Vestibule  - Work Counter w/Sink  - Refrigerator  - Computer Station  - Automated Med Unit (AMU)  - IV Cart  - Medication Return Bin  - Pharmacy Waste  - Biohazardous Waste Container  - Waste Receptacle Bottle Cleaning Alcove	3 1 1 1 2 1 1 1	170 25 25 20 15 20 25 5 5 5 5	510	May not need. TBD May only need 1. To be determined 2' x 5' wire cart  Alcoves can be used by parents. Quantity layout
50 51 52 53 54 55 56 57 58 59 60 61 62	Admission Cart Alcove Medication Room or Alcove:  - Door / Vestibule  - Work Counter w/Sink  - Refrigerator  - Computer Station  - Automated Med Unit (AMU)  - IV Cart  - Medication Return Bin  - Pharmacy Waste  - Biohazardous Waste Container  - Waste Receptacle Bottle Cleaning Alcove  - Door / Vestibule  - Handwashing Station	3 1 1 1 2 1 1 1 1 1 3	170 25 25 20 15 20 25 5 5 5	510	May not need. TBD May only need 1. To be determined 2' x 5' wire cart  Alcoves can be used by parents. Quantity layout dependent Could be alcove; without door
50 51 52 53 54 55 56 57 58 59 60 61 62	Admission Cart Alcove Medication Room or Alcove:  - Door / Vestibule  - Work Counter w/Sink  - Refrigerator  - Computer Station  - Automated Med Unit (AMU)  - IV Cart  - Medication Return Bin  - Pharmacy Waste  - Biohazardous Waste Container  - Waste Receptacle Bottle Cleaning Alcove	3 1 1 1 1 2 1 1 1 1 3	170 25 25 20 15 20 25 5 5 5 5 5 5 5 5 5 5 5 5 5	510	May not need. TBD May only need 1. To be determined 2' x 5' wire cart  Alcoves can be used by parents. Quantity layout dependent
50 51 52 53 54 55 56 57 58 59 60 61 62 63 64	Admission Cart Alcove Medication Room or Alcove:  - Door / Vestibule  - Work Counter w/Sink  - Refrigerator  - Computer Station  - Automated Med Unit (AMU)  - IV Cart  - Medication Return Bin  - Pharmacy Waste  - Biohazardous Waste Container  - Waste Receptacle Bottle Cleaning Alcove  - Door / Vestibule  - Handwashing Station  - Work Counter w/Sink  - Microwave for Bottles	3 1 1 1 1 2 1 1 1 1 3	170 25 25 20 15 20 25 5 5 5 5 5 5	510	May not need. TBD May only need 1. To be determined 2' x 5' wire cart  Alcoves can be used by parents. Quantity layout dependent Could be alcove; without door  Counter space and bins for baby specific items
50 51 52 53 54 55 56 57 58 59 60 61 62 63 64 65	Admission Cart Alcove Medication Room or Alcove:  - Door / Vestibule  - Work Counter w/Sink  - Refrigerator  - Computer Station  - Automated Med Unit (AMU)  - IV Cart  - Medication Return Bin  - Pharmacy Waste  - Biohazardous Waste Container  - Waste Receptacle Bottle Cleaning Alcove  - Door / Vestibule  - Handwashing Station  - Work Counter w/Sink  - Microwave for Bottles Clean Workroom	3 1 1 1 1 2 1 1 1 1 3	170 25 25 20 15 20 25 5 5 5 5 5 5 5 5 5 5 5 5 5	510	May not need. TBD May only need 1. To be determined 2' x 5' wire cart  Alcoves can be used by parents. Quantity layout dependent Could be alcove; without door
50 51 52 53 54 55 56 57 58 59 60 61 62 63 64 65 66	Admission Cart Alcove Medication Room or Alcove:  - Door / Vestibule  - Work Counter w/Sink  - Refrigerator  - Computer Station  - Automated Med Unit (AMU)  - IV Cart  - Medication Return Bin  - Pharmacy Waste  - Biohazardous Waste Container  - Waste Receptacle Bottle Cleaning Alcove  - Door / Vestibule  - Handwashing Station  - Work Counter w/Sink  - Microwave for Bottles	3 1 1 1 1 2 1 1 1 1 3	170 25 25 20 15 20 25 5 5 5 5 5 5 15 20 25 15 20 25 25 10 25 25 20 25 20 25 20 25 20 25 20 20 20 20 20 20 20 20 20 20	150	May not need. TBD May only need 1. To be determined 2' x 5' wire cart  Alcoves can be used by parents. Quantity layout dependent Could be alcove; without door  Counter space and bins for baby specific items

# perTowerA\50\_A\_Deliver\00\_Current Drawings\2023-0719\_AreaPlans NEONATAL ICU (36 POSITIONS)

			1.00		uration to be adjusted based on available DGS
			Unit		
I	Room or Space	Qty.	Area	Total	Comments
70	- Equipment Holding	2	15		Cart with outlets on wall for continuous equipmen charging requested
71	Medical Tank Storage (Fully & Empty)	3	10	30	2 med gas carts (full/empty) per alcove
72	Linen Cart & Blanket Warmer Alcove	3	40	120	
73	Portable Equipment Alcove	3	50	150	Potential for C-Arm Park (3' x 10' min SF); Portable X-ray and CR Reader; CHG Warmer
74	Equipment Storage	2	300	600	•
75	Storage/Discharge Supplies, etc.	1	300	300	10 Car Seats; Safe Kids Equipment, CPR Boxes, etc.
76	Milk Lab Anteroom/Handwashing	1	70	70	Computer and printer; Consider milk drop off
77	Milk & Formula Lab	1	235	235	Add mixture administered orally
78	- Door / Vestibule	1	25		
79	- Work Counter w/Sink	1	25		
80	- Storage	3	25		Equivalent of 3 carts @ 2' X 5'
81	- Dishwasher	1	20		
82	- Refrigerator	2	20		Pass through to anteroom?
83	- Freezer	2	20		3
84	- Label Printer	1	5		May be in anteroom
85	- Waste Receptacle	1	5		•
86	Soiled Workroom	1	140	140	
87	- Door / Vestibule	1	25		
88	- Work Counter w/Sink	1	25		
89	- Service Sink	0	10		
90	- Biohazardous Waste Container	1	5		
91	- TPN Tubing Disposal (Hazard"ish")	1	5		TBD: To be collected by pharmacy
92	- Trash Container	1	25		. 22. 10 20 0000
93	- Soiled Linen Cart	1	25		
94	- Equipment Holding	2	15		Cart with outlets on wall for continuous equipmer charging requested
95	Linen Chute	1	10	10	charging requested
96	Trash Chute	1	10	10	
97	Equipment Cleaning	1	130	130	
98	- Handwashing Station	1	10		
99	- Work Counter w/Sink	1	30		Could be stainless steel table
100	- Equipment Parking	3	30		•
101	Soiled Equipment Holding	1	60	60	Allowance; Dirty warmers
102	Transporter Unit Alcove	1	50	50	One in alcove; other two in equipment storage
103	Clothing Storage	0	50	0	Not required
104	EVS Room	1	50	50	Mop basin, housekeeping cart, verify eyewash
105	EVS Paper Supplies	1	15	15	,,
106	Subtotal	•		3,140	4867 gross are
107	- Juniotai			0,1.10	1007 g. 000 a. 0
	Ancillary Support				
109	Procedure Room	1	385	385	Work counter, sink, charting, full height storage for supplies and sterile tray storage, humidifier case storage, laser shielding & procedure light;
					Circ board
110	- Clear Floor Area	1	260		

# perTowerA\50\_A\_Deliver\00\_Current Drawings\2023-0719\_AreaPlans NEONATAL ICU (36 POSITIONS)

			Unit	_ , .	
	Room or Space	Qty.	Area	Total	Comments
111	- Handwashing Station	1	10		Sink to be located in procedure room
112	- Counter Work Surface	1	30		Allowance for desktop computer
113	- Full Height Storage Cabinet	3	15		' '
114	- Warmer	2	20		Headwalls for 2 babies for overflow
115	Respiratory Therapy Workroom /ABG	1	295	295	RT supplies will be stored in workroom.  Equipment wiped at bedside. Provide medical air
116	- Workstation, Staff	2	25		Equipment wiped at bedside. Frovide medical all
117	- Counter	1	25		
118	- Handwashing Station	1	10		
119	- ABG Machine	1	10		Analyzer on pole
120	- Supply Storage	4	25		Assumes 4 units @ 2' X' 5' each
121	- U.C. Refrigerator	0	10		Will use Omnicell in Med Room
122	- Clean Equipment Storage	10	10		Vents, Oscillators, CPAPS,
123	Subtotal	70	70	680	1054 gross area
124	Subtotai			000	1004 gross area
	Family Spaces				
126	Parent Toilet Rooms; Single Occupancy	4	65	260	Distributed throughout unit
127	Nesting Room	1	180	180	Also used for Bereavement
128	Dedicated Parent Toilet / Shower Room	1	80	80	Attached to nesting room
129	Mother Lactation Room	1	150	150	Convenient to patient rooms; 2 positions; With
.20	motion Education (1887)	·	100	.00	handwashing sink and equipment washing sink; water dispenser.
130	Subtotal			670	1039 gross area
131					· ·
101					
	Administrative and Staff Support				
	Administrative and Staff Support Office, Neonatal NP/APP	0	50	0	Will be based in provider workroom; 15 NP's,
132 <i>i</i> 133	Office, Neonatal NP/APP				Will be based in provider workroom; 15 NP's, request administrative workspace.
132 <i>i</i> 133 134	Office, Neonatal NP/APP Office, Clinical Director	1	110	110	· · · · · · · · · · · · · · · · · · ·
132 133 134 135	Office, Neonatal NP/APP Office, Clinical Director Office, Medical Director	1 1	110 110	110 110	request administrative workspace.
132 A 133 134 135 136	Office, Neonatal NP/APP  Office, Clinical Director  Office, Medical Director  Office, Assistant Clin Director (3)	1 1 3	110 110 50	110 110 150	· · · · · · · · · · · · · · · · · · ·
132 A 133 134 135 136 137	Office, Neonatal NP/APP  Office, Clinical Director  Office, Medical Director  Office, Assistant Clin Director (3)  Workstation, Lactation Counselor	1 1 3 1	110 110 50 50	110 110 150 50	request administrative workspace.
132 133 134 135 136 137 138	Office, Neonatal NP/APP  Office, Clinical Director  Office, Medical Director  Office, Assistant Clin Director (3)  Workstation, Lactation Counselor  Workstation, Clinical Operations	1 1 3 1	110 110 50 50 50	110 110 150 50	request administrative workspace.  3 workstations in shared office
132 A 133 134 135 136 137 138 139	Office, Neonatal NP/APP  Office, Clinical Director Office, Medical Director Office, Assistant Clin Director (3) Workstation, Lactation Counselor Workstation, Clinical Operations Offie, Educators	1 1 3 1 1 2	110 110 50 50 50 130	110 110 150 50 50 260	request administrative workspace.  3 workstations in shared office  Patient Educator, RN Educator; 2 workstations @ 50 SF and 30 SF allowance for storage
132 A 133 134 135 136 137 138 139	Office, Neonatal NP/APP  Office, Clinical Director Office, Medical Director Office, Assistant Clin Director (3) Workstation, Lactation Counselor Workstation, Clinical Operations Offie, Educators  Workstation, Research Coordinator	1 1 3 1 1 2	110 110 50 50 50 130	110 110 150 50 50 260	request administrative workspace.  3 workstations in shared office  Patient Educator, RN Educator; 2 workstations
132 A 133 134 135 136 137 138 139 140 141	Office, Neonatal NP/APP  Office, Clinical Director Office, Medical Director Office, Assistant Clin Director (3) Workstation, Lactation Counselor Workstation, Clinical Operations Offie, Educators  Workstation, Research Coordinator Workstation, Transitional Case Manager	1 1 3 1 1 2	110 110 50 50 50 130	110 110 150 50 50 260 50	request administrative workspace.  3 workstations in shared office  Patient Educator, RN Educator; 2 workstations @ 50 SF and 30 SF allowance for storage Data analysis; Ideal on unit
132 A 133 134 135 136 137 138 139 140 141 142	Office, Neonatal NP/APP  Office, Clinical Director Office, Medical Director Office, Assistant Clin Director (3) Workstation, Lactation Counselor Workstation, Clinical Operations Offie, Educators  Workstation, Research Coordinator Workstation, Transitional Case Manager Conference Room	1 1 3 1 1 2 1 1	110 110 50 50 50 130 50 50 250	110 110 150 50 50 260 50 50 250	request administrative workspace.  3 workstations in shared office  Patient Educator, RN Educator; 2 workstations @ 50 SF and 30 SF allowance for storage
132 A 133 134 135 136 137 138 139 140 141 142	Office, Neonatal NP/APP  Office, Clinical Director Office, Medical Director Office, Assistant Clin Director (3) Workstation, Lactation Counselor Workstation, Clinical Operations Offie, Educators  Workstation, Research Coordinator Workstation, Transitional Case Manager Conference Room  Provider/Staff Lounge	1 1 3 1 1 2 1 1 1	110 110 50 50 50 130 50 250	110 110 150 50 50 260 50	request administrative workspace.  3 workstations in shared office  Patient Educator, RN Educator; 2 workstations @ 50 SF and 30 SF allowance for storage Data analysis; Ideal on unit  10 -12 seats requested @ 25 SF/seat; AV; Credenza
132 A 133 134 135 136 137 138 139 140 141 142 143 144	Office, Neonatal NP/APP  Office, Clinical Director Office, Medical Director Office, Assistant Clin Director (3) Workstation, Lactation Counselor Workstation, Clinical Operations Offie, Educators  Workstation, Research Coordinator Workstation, Transitional Case Manager Conference Room	1 1 3 1 1 2 1 1	110 110 50 50 50 130 50 250 400 25	110 110 150 50 50 260 50 50 250	request administrative workspace.  3 workstations in shared office  Patient Educator, RN Educator; 2 workstations @ 50 SF and 30 SF allowance for storage Data analysis; Ideal on unit  10 -12 seats requested @ 25 SF/seat; AV; Credenza  12 seats @ 25 SF/seat; Variety of seating
132 A 133 134 135 136 137 138 139 140 141 142 143 144 145	Office, Neonatal NP/APP  Office, Clinical Director Office, Medical Director Office, Assistant Clin Director (3) Workstation, Lactation Counselor Workstation, Clinical Operations Offie, Educators  Workstation, Research Coordinator Workstation, Transitional Case Manager Conference Room  Provider/Staff Lounge - Table Seating Area - Pantry	1 1 3 1 1 2 1 1 1	110 110 50 50 50 130 50 250	110 110 150 50 50 260 50 50 250	request administrative workspace.  3 workstations in shared office  Patient Educator, RN Educator; 2 workstations @ 50 SF and 30 SF allowance for storage Data analysis; Ideal on unit  10 -12 seats requested @ 25 SF/seat; AV; Credenza
132 A 133 134 135 136 137 138 139 140 141 142 143 144	Office, Neonatal NP/APP  Office, Clinical Director Office, Medical Director Office, Assistant Clin Director (3) Workstation, Lactation Counselor Workstation, Clinical Operations Offie, Educators  Workstation, Research Coordinator Workstation, Transitional Case Manager Conference Room  Provider/Staff Lounge - Table Seating Area - Pantry - Trash Container	1 1 3 1 1 2 1 1 1 1	110 110 50 50 50 130 50 250 400 25	110 110 150 50 50 260 50 50 250	request administrative workspace.  3 workstations in shared office  Patient Educator, RN Educator; 2 workstations @ 50 SF and 30 SF allowance for storage Data analysis; Ideal on unit  10 -12 seats requested @ 25 SF/seat; AV; Credenza  12 seats @ 25 SF/seat; Variety of seating
132 A 133 134 135 136 137 138 139 140 141 142 143 144 145	Office, Neonatal NP/APP  Office, Clinical Director Office, Medical Director Office, Assistant Clin Director (3) Workstation, Lactation Counselor Workstation, Clinical Operations Offie, Educators  Workstation, Research Coordinator Workstation, Transitional Case Manager Conference Room  Provider/Staff Lounge - Table Seating Area - Pantry	1 1 3 1 1 2 1 1 1 1 1 1 1 2	110 110 50 50 50 130 50 250 400 25 90	110 110 150 50 50 260 50 50 250	request administrative workspace.  3 workstations in shared office  Patient Educator, RN Educator; 2 workstations @ 50 SF and 30 SF allowance for storage Data analysis; Ideal on unit  10 -12 seats requested @ 25 SF/seat; AV; Credenza  12 seats @ 25 SF/seat; Variety of seating
132 A 133 134 135 136 137 138 139 140 141 142 143 144 145 146	Office, Neonatal NP/APP  Office, Clinical Director Office, Medical Director Office, Assistant Clin Director (3) Workstation, Lactation Counselor Workstation, Clinical Operations Offie, Educators  Workstation, Research Coordinator Workstation, Transitional Case Manager Conference Room  Provider/Staff Lounge - Table Seating Area - Pantry - Trash Container	1 1 3 1 1 2 1 1 1 1 1 1 2	110 110 50 50 50 130 50 50 250 400 25 90 5	110 110 150 50 50 260 50 50 250	request administrative workspace.  3 workstations in shared office  Patient Educator, RN Educator; 2 workstations @ 50 SF and 30 SF allowance for storage Data analysis; Ideal on unit  10 -12 seats requested @ 25 SF/seat; AV; Credenza  12 seats @ 25 SF/seat; Variety of seating
132 A 133 134 135 136 137 138 139 140 141 142 143 144 145 146 147	Office, Neonatal NP/APP  Office, Clinical Director Office, Medical Director Office, Assistant Clin Director (3) Workstation, Lactation Counselor Workstation, Clinical Operations Offie, Educators  Workstation, Research Coordinator Workstation, Transitional Case Manager Conference Room  Provider/Staff Lounge - Table Seating Area - Pantry - Trash Container - Recycle Container	1 1 3 1 1 2 1 1 1 1 1 1 1 1 1 1 1 1 1 1	110 110 50 50 50 130 50 250 400 25 90 5	110 110 150 50 260 50 250 400	request administrative workspace.  3 workstations in shared office  Patient Educator, RN Educator; 2 workstations @ 50 SF and 30 SF allowance for storage Data analysis; Ideal on unit  10 -12 seats requested @ 25 SF/seat; AV; Credenza  12 seats @ 25 SF/seat; Variety of seating Counter w/sink, Coffee, MW (2), Refrig 2-door (2)  Cintas; Size depends on quantity of scrubs; Not all staff change Male and Female combined; Staff only change if
132 A 133 134 135 136 137 138 139 140 141 142 143 144 145 146 147 148	Office, Neonatal NP/APP  Office, Clinical Director Office, Medical Director Office, Assistant Clin Director (3) Workstation, Lactation Counselor Workstation, Clinical Operations Offie, Educators  Workstation, Research Coordinator Workstation, Transitional Case Manager Conference Room  Provider/Staff Lounge - Table Seating Area - Pantry - Trash Container - Recycle Container Automated Dispensing Units - Scrubs	1 1 3 1 1 2 1 1 1 1 1 2	110 110 50 50 50 130 50 250 400 25 90 5 5	110 110 150 50 50 260 50 250 400	request administrative workspace.  3 workstations in shared office  Patient Educator, RN Educator; 2 workstations @ 50 SF and 30 SF allowance for storage Data analysis; Ideal on unit  10 -12 seats requested @ 25 SF/seat; AV; Credenza  12 seats @ 25 SF/seat; Variety of seating Counter w/sink, Coffee, MW (2), Refrig 2-door (2)  Cintas; Size depends on quantity of scrubs; Not all staff change
132 A 133 134 135 136 137 138 139 140 141 142 143 144 145 146 147 148	Office, Neonatal NP/APP  Office, Clinical Director Office, Medical Director Office, Assistant Clin Director (3) Workstation, Lactation Counselor Workstation, Clinical Operations Offie, Educators  Workstation, Research Coordinator Workstation, Transitional Case Manager Conference Room  Provider/Staff Lounge - Table Seating Area - Pantry - Trash Container - Recycle Container Automated Dispensing Units - Scrubs  Provider/Staff Locker Room	1 1 3 1 1 2 1 1 1 1 1 2 1 1 1 2	110 110 50 50 50 130 50 250 400 25 90 5 5 20	110 110 150 50 50 260 50 250 400	request administrative workspace.  3 workstations in shared office  Patient Educator, RN Educator; 2 workstations @ 50 SF and 30 SF allowance for storage Data analysis; Ideal on unit  10 -12 seats requested @ 25 SF/seat; AV; Credenza  12 seats @ 25 SF/seat; Variety of seating Counter w/sink, Coffee, MW (2), Refrig 2-door (2)  Cintas; Size depends on quantity of scrubs; Not all staff change Male and Female combined; Staff only change if

# perTowerA\50\_A\_Deliver\00\_Current Drawings\2023-0719\_AreaPlans NEONATAL ICU (36 POSITIONS)

				Unit		
F	Room or Space		Qty.	Area	Total	Comments
				_		
152	- Staff Lockers - Changing		12	5		Z-Lockers; Hotel style locking
153	- Dressing Rooms		3	40		
154	- Toilet Room; Single Occupancy		3	65		Shower not required
155	Staff Toilets; Single Occupancy		2	65	130	Distributed on unit
156	Staff Respite Room		1	80	80	
157	Staff Lactation Room		1	80	80	Handwashing sink and counter
158	On-Call Suite:		1	400	400	
159	- On-Call Room		3	80		Resident, Attending, NP/APP. Others in Tower (Med Students, etc.)
160	- On-Call Toilet/Shower Room		2	80		Single occupancy; Private toilet/showers
161		Subtotal			2,985	4627 gross area
162						
163 <b>I</b>	nfrastructure					
164	TR Room		1	220	220	Assume one per floor
165	Electrical Room		2	120	240	Verify size
166		Subtotal			460	713 gross area
167						_
168	Total Net Area				18,700 E	DNSF
169 N	Net to Gross Factor				1.55	
170 <b>[</b>	Departmental Gross Area				28,985 E	OGSF

#### PEDIATRICS PEDIATRIC ICU (10 BEDS)

			Unit		
	Room or Space	Qty.	Area	Total	Comments
4	Chaved Decembion / Femily Compant				
2	Shared Reception / Family Support Waiting Room/Family Lounge:	1	400	400	Locate within the locked PICU unit
3	- Seats	6	20	400	6 seats @ 20 SF/seat
4	- Wheelchair	1	25 25		Wheelchair or stroller allowance
5	- TV	1	5		Wheelchail of Stroller allowance
6	- V - Sibling Play Area	1	80		Desirable
7	- Family Pantry/Nourishment Amenity	1	70		Ice & water dispenser, Coffee, Microwave, Refrig
,	- Turning Fainty/Nourishment Amenity	,	70		(2); Accessible to visitors
8	- Table w/ Chairs	1	100		To include 4 seats @ 25 NSF each
9	Consult/Multidisciplinary Room	1	180	180	With computer; Seating for 6 @ 25 SF per seat
					plus space for strollers, etc.
10	Public Toilet; Single Occupancy	1	65	65	For families; Near lounge
11	Drinking Fountain Alcove	1	5	5	Verify based on codes; water provided at family
12	Subtotal		_	645	pantry 1000 gross area
13	Subtotal			040	1000 g1000 u1cu
	Pediatric Intensive Care Unit (10 Beds)				
15	Private Patient Room	9	320	2,880	Room to include: PPE supply storage near
					entrance; Procedural lighting; Physiological
					monitoring; Computer for staff use and
					computer/data ports for family use, lab label
					printer, family sleeper, and personal belonging storage. Floor space for additional recliner
16	Isolation Patient Room	1	320	320	FGI requires at least one All room shall be
	isolation i attorit recom	•	020	020	provided in the pediatric intensive care unit. The
					number of additional All rooms needed shall be
					based on an ICRA (2.2-2.7.4.1); Infection
17	Patient Anteroom, Isolation	1	70	70	Prevention to confirm # of A.I.I. rooms Desirable; Ability to access patient room without
17	Tallett Atteroom, Isolation	'	70	70	passing through anteroom
18	Charting Sub-Stations	5	15	75	Ideally same size as typical; Requires two
	•				workstations; Located between two patient rooms
19	Handwashing Sink Alcoves - Corridor	2	10	20	Distributed along corridors
20	Family Sub-Wait Alcoves	2	65	130	Space for parents to briefly step out of room
21	Unit Secretary Station	1	70	70	Location with visual oversight of unit entrance
22	Downtime Computer Workstation	1	20	20	Printer, UPS; Unit Sec'y computer for downtime
23	Virtual Nursing Enclave Room	1	50	50	Two monitors
24	Team Work Station:	1	405	405	
25	- Staff Workstation	6	25		6 workstations @ 25 SF/station; Consider
26	- Staff Workstation / Enclave Room	2	50		acoustic privacy for some of these workstations Acoustic privacy
27	- Handheld Equip. Storage / Recharging	1	15		Glucometers and Rover Phones; Could be wall
-1	. Istrationa Equip. Storage / Noorlarging	,	70		cabinet based
28	- Mobile Computer Docking	3	15		
29	- Office Equipment Alcove	1	25		
30	- Document Deconstruction Cabinet	1	10		
31	- Infant Security (Tot Guard)	1	25		
32	- Telemetry Monitor Station	1	25		
33	- Hydration Station	1	10		Wall-mounted monitor(s)
34	Pneumatic Tube Station	1	20	20	Likely one on unit near Unit Secretary

35	Code Cart Alcove	1	30	30	Pediatric and adult code cart in alcove
36	Provider Team Workroom	0	200	0	Not necessary for PICU unit
37	- Charting Workstation	6	25	150	6 workstations @ 25 SF/workstation
38	- Open / Standing Space	1	50		For gathering during teaching
39	- Office Equipment Alcove	0	25		
40	Team Huddle/Collaboration Room	1	330	330	Team Room used by physicians, med students, residents, nursing staff and/or ancillary staff
41	- Charting Workstation	4	25		4 workstations @ 25 SF/workstation
42	- Conference Table	8	25		8 seats @ 25 SF/seat
43	- Office Equipment Alcove	1	25		
44	- Whiteboard	1	5		Wall mounted
45	Subtotal			4,570	7084 gross area
46					
	Pediatric Intensive Care Unit Clinical Suppor				
48	Medication Room or Alcove:	1	190	190	
49	- Door / Vestibule	1	25		
50	- Work Counter w/Sink	1	25		
51	- Full Height Refrigerator	1	20		
52	- Computer Station	1	15		
53	- Automated Med Unit (AMU)	3	20		Two for unit dose; One for patient specific meds
54	- IV Cart	1	25		2' x 5' wire cart
55	- Medication Return Bin	1	5		
56	- Biohazardous Waste Container	1	5		
57	- Pharmacy Waste	1	5		
58	- Waste Receptacle	1	5		
59	Clean Supply Room	1	215	215	Will accommodate RT supplies
60	- Door / Vestibule	1	25		
61	- Breast Milk Refrigerator	1	10		
62	- Supply Storage	6	25		2' x 5' wire cart; Includes formula storage
63	- Linen Cart	0	25		
64	- Blanket and Fluid Warmer	0	15		
65	- Equipment Holding	2	15		Cart with outlets on wall for continuous equipment charging requested
66	Medical Tank Storage (Fully & Empty)	1	10	10	
67	Linen Cart & Blanket Warmer Alcove	1	40	40	Assume corridor based
68	Soiled Workroom	1	140	140	
69	- Door / Vestibule	1	25		
70	- Work Counter w/Sink	1	25		
71	- Service Sink	0	10		Anticipate bedpan flushing device in patient toilet rooms.
72	- Biohazardous Waste Container	1	5		
73	<ul> <li>TPN Tubing Disposal (Hazard"ish")</li> </ul>	1	5		TBD: To be collected by pharmacy
74	- Trash Container	1	25		
75	- Soiled Linen Cart	1	25		
76	- Equipment Holding	2	15		Includes space for soiled toys; Cart with outlets on wall for continuous equipment charging requested
77	Linen Chute	1	10	10	requested
78	Trash Chute	1	10	10	
79	Nourishment	1	120	120	
80	- Door / Vestibule	1	25		
81	- Work Counter w/Sink	1	25		
82	- Coffee Machine	1	10		
83	- Microwave	1	10		
84	- Ice Machine	1	10		
85	- Refrigerator/Freezer	1	20		

86	- Freezer	0	25		
87	- Recycle Container	1	15		
88	- Waste Receptacle	1	5		
89	Dietary Cart Storage (Alcove)	1	15	15	Off-stage location; Storage of dirty trays (1 cart stores 24 trays)
90	Equipment / Supply Storage	1	150	150	FGI requires a room or alcove—sized to provide a minimum of 20 square feet per bed for intensive
91	Portable Equipment Alcove	1	50	50	care units (2.1-2.8.13.2 a.) C-Arm Park (3' x 10' min SF); Portable X-ray and
92	Cart Alcove	4	15	60	Airway, Procedure, IV cart
93	ChildLife Storage/Cart	1	40	40	Allowance
94	ChildLife Storage/Cart  ChildLife Supplemental Donation Storage	14	25	350	Could be located elsewhere (basement?
	-				Remote?)
95	Wheelchair / Stretcher Alcove	1	50	50	Each alcove includes 1 stretcher / 2 wheelchairs;
96	Bed Storage Alcove	0	50	0	Verify based on overall plan for bed storage
97	Crib Holding	1	50	50	Allowance for 2 cribs; Shared with Peds/PIMU
98	EVS Room	1	50	50	Mop basin, housekeeping cart, verify eyewash
99	EVS Paper Supplies	1	15	15	
100	Subtotal			1,565	2426 gross area
101_					
	Pediatric Intensive Care Unit Ancillary Supp				
103	Procedure/Treatment Room	0	200	0	Procedures will occur in patient bedrooms
104	Respiratory Therapy Workroom /ABG	1	175	175	Medical gases for equipment testing
105	- Workstation, Staff	1	25		
106	- Counter	1	25		
107	- Handwashing Station	1	10		
108	- ABG Machine	1	10		
109	- Supply Storage	1	25		For respiratory equipment
110	- Sweat Testing Equipment	0	15		
111	- U.C. Refrigerator	0	10		
112	- Clean Equipment Storage	8	10		Allowance; Verify storage in RT or equipment storage room
113 114	Subtotal			175	271 gross area
_	Shared Administrative and Staff Support				Could be shared with Peds/PIMU
116	Office, Clinical Director (PICU and	1	110	110	Space for intensive care medical and nursing
117	PEDS/PIMU) Office, Medical Director	1	110	110	management immediately accessible Space for intensive care medical and nursing
					management immediately accessible
118	Office, Assistant Clinical Director, etc.	0	50	0	Located on Peds/PIMU
119	Workstation, Clinical Pharmacist	1	50	50	Requested
120	Workstation, Transitional Navigator	1	50	50	Requested
121	Workstation, Educator	0	50	0	On Pediatric Unit
122	Workstation, Flex	1	50	50	
123	Provider/Staff Lounge/Locker Room	1	350	350	
124	- Table Seating Area	6	25		6 seats @ 25 SF/seat
125	- Pantry	1	70		Counter w/sink, Coffee, MW, Refrig (2 door)
126	- Trash Container	1	5		
127	- Recycle Container	1	5		
128	- Coat Closet	1	20		
129	- Staff Locker Alcove	50	2		3-Tier locker units; 26 techs and nurses now
130	Staff Toilets	2	65	130	
131	Staff Respite Room	1	80	80	
132	Staff Lactation Room	1	80	80	Handwashing sink, counter
133	On-Call Suite:	1	240	240	
134	- On-Call Room	2	80		Resident (1) and attending (1); Others will use hotel space

135	- On-Call Toilet/Shower Room		1	80		Single occupancy	
136		Subtotal			1,250		1938 gross area
137							
138 <b>I</b>	nfrastructure						
139	TR Room		1	220	220	Assume one per floor	
140	Electrical Room		2	120	240	Verify size	
141		Subtotal			460		713 gross area
142							
143	Total Net Area				8,665 D	NSF	
144 N	let to Gross Factor				1.55		
145 <b>[</b>	Departmental Gross Area				13,431 D	GSF	

# PEDIATRICS PEDIATRIC MED SURG/PIMU UNIT (25 BEDS)

			Unit		
F	Room or Space	Qty.	Area	Total	Comments
	Shared Reception / Public Support				
2	Family Lounge/Waiting Room	1	400	400	Locate within locked unit; Sibling play not req'd
3	- Seats	10	20		10 seats @ 20 SF/seat
4	- Wheelchair/Stroller	1	25		Wheelchair or stroller allowance
5	- TV	1	5		
6	- Family Pantry/Nourishment Amenity	1	70		Ice & water dispenser, Coffee; Accessible to visitors
7	- Table w/ Chairs	1	100		To include 4 seats @ 25 NSF/Seat
8	Consult Room	1	150	150	With computer; Seating for 5 @ 25 SF per seat plus space for strollers, etc.
9	Public Toilet; Single Occupancy	1	65	65	
10	Drinking Fountain Alcove	1	5	5	Verify based on codes; water provided at family pantry
11	Subtotal			620	961 gross area
12_					
	Pediatric Medical Surgical/PIMU Unit (25 Beds	-			
14	Private Patient Room	23	320	7,360	100% Telemetry; All ADA toilet / shower rooms; Rooms to include: computer for staff use and computer/data ports for family use, sleeper, & storage for personal belongings; Locate PPE supply storage near entrance into each patient
15	Isolation Private Patient Room	2	320	640	room; Verify need for behavioral health safety FGI requires at least one All room shall be provided for each pediatric unit (2.3-2.2.4.2).
16	Patient Anteroom, Isolation	2	70	140	Desirable; Ability to access patient room without passing through anteroom
17	Charting Sub-Stations	13	15	195	Located between two patient rooms
18	Handwashing Sink Alcoves - Corridor	4	10	40	Distributed along corridors
19	Family Sub-Wait Alcoves	2	65	130	Space for parents to briefly step out of room
20	Unit Secretary Station	1	70	70	Location with visual oversight of unit entrance
21	Downtime Computer Workstation	1	20	20	Printer, UPS; Unit Sec'y computer for downtime
22	Virtual Nursing Enclave Room	1	50	50	Two monitors; At station without unit sec'y
23	Team Work Station:	2	405	810	
24	- Staff Workstation	6	25		6 workstations @ 25 SF/workstation
25	- Staff Workstation/Enclave Room	2	50		Acoustic privacy
26	- Handheld Equip. Storage / Recharging	1	15		Glucometers and Rover Phones
27	- Mobile Computer Docking	3	15		
28	- Office Equipment Alcove	1	25		
29	- Document Deconstruction Cabinet	1	10		
30	- Infant Security (Tot Guard) Workstation	1	25		
31	- Telemetry Monitor Station	1	25		Wall mounted monitor(s)
32	- Hydration Station	1	10		
33	Pneumatic Tube Station	1	20	20	Likely one on unit near Unit Secretary
34	Code Cart Alcove	2	30	60	Pediatric and adult code carts per alcove
35	Provider Team Workroom	2	200	400	Adjacent to team station; Residents, Med students, Attendees. Impromptu teaching
36	- Charting Workstation	6	25		6 workstations @ 25 SF
37	- Open / Standing Space	1	50		For gathering during teaching
38	- Office Equipment Alcove	0	25		

39	Team Huddle/Collaboration Room	1	330	330	Team Room used by physicians, med students, residents, nursing staff and/or ancillary staff
40	- Charting Workstation	4	25		4 workstations @ 25 SF/workstation
41	- Conference Table	8	25		8 seats @ 25 SF/seat
42	- Office Equipment Alcove	1	25		
43	- Whiteboard	1	5		Wall mounted
44	Play Room	1	285	285	Up to 6 children, families, and staff
45	- Toy Storage	1	40		•
46	- ChildLife Specialist Workstation	1	25		
47	- Developmental Support Materials	1	20		
48	- Play Area	1	200		
49	Public Toilet; Single Occupancy	1	65	65	Convenient to playroom
50	Teen Lounge	1	200	200	Up to 6 teens, families, and staff
51	- Lounge Style Seating	3	25		3 seats @ 25 SF/seat
52	- Computer Station	2	15		9
53	- Game Table	1	75		
54	- Books and Game Storage	1	20		
55	Special Bathing Facility	0	120	0	Not required
56	Treatment Room	0	180	0	Procedures will occur in private patient rooms
57	Medication Room:	2	170	340	2 required: Ideally 1 per 16 beds maximum
58	- Door / Vestibule	1	25		
59	- Work Counter w/Sink	1	25		
60	- Full Height Refrigerator	1	20		
61	- Computer Station	1	15		
62	- Automated Med Unit (AMU)	2	20		Omnicell: Main and Auxiliary
63	- IV Cart	1	25		2' x 5' wire cart
64	- Medication Return Bin	1	5		2 X O WING GAR
65	- Pharmacy Waste	1	5		
66	- Biohazardous Waste Container	1	5		
67	- Waste Receptacle	1	5		
68	Clean Supply Room	2	165	330	
69	- Door / Vestibule	1	25	000	
70	- Refrigerator; Breast Milk	1	10		
71	- Supply Storage	4	25		2' x 5' wire cart; Includes formula storage
72	- Equipment Holding	2	15		Cart with outlets on wall for continuous equipment
12	- Equipment Holding	_	70		charging requested
73	Linen Cart & Blanket Warmer Alcove	2	40	80	99
74	Medical Tank Storage (Fully & Empty)	2	10	20	
75	Soiled Workroom <b>or</b> Soiled Holding Room	1	135	135	
76	- Door / Vestibule	1	25		
77	- Work Counter w/Sink	1	25		
78	- Service Sink	0	10		Bedpan flushing device in patient toilet rooms.
79	- Biohazardous Waste Container	1	5		
80	- Trash Container	1	25		
81	- Soiled Linen Cart	1	25		
82	- Equipment Holding	2	15		Cart with outlets on wall for continuous equipment
	, ,				charging requested
83	Linen Chute	1	10	10	
84	Trash Chute	1	10	10	
85	Nourishment Room	1	105	105	Centrally located; Formula storage option
86	- Door / Vestibule	1	25		
87	- Work Counter w/Sink	1	25		
88	- Coffee Machine	1	10		
89	- Microwave	1	10		
90	- Ice Machine	1	10		
91	- Refrigerator	1	20		Full height refrigerator
92	- Waste Receptacle	1	5		

93	Dietary Tray Cart Storage (Alcove)	1	15	15	Off-stage location; Storage of dirty trays (1 cart stores 24 trays)			
94	Equipment Storage	1	200	200	FGI requires a room or alcove—sized to provide a minimum of 10 square feet per bed (2.1-2.8.13.2)			
95	Cart Alcove	4	15	60				
96	Portable Equipment Alcove	1	50	50	C-Arm Park (3' x 10' min SF); Portable X-ray and CR Reader			
97	Wheelchair / Stretcher Alcove	2	50	100	Each alcove includes 1 stretcher / 2 wheelchairs; 1 per 12 beds			
98	Bed Storage Alcove	0	50	0	If required locate on PICU floor			
99	Crib Holding	0	50	0	Located on PICU; Allowance for 2 cribs			
100	EVS Room	1	50	50	Mop basin, housekeeping cart, verify eyewash			
101	EVS Paper Supplies	1	15	15				
102	Subtotal		_	12,335	19119 gross area			
103					•			
104 <b>/</b>	Administrative and Staff Support				Could be shared with PICU			
105	Office, Clinical Director	0	110	0	Located on PICU			
106	Office, Medical Director	1	110	110				
107	Office, Assistant Clin. Director/Supervisors	2	50	100	Assumes 2 workstations in shared office			
108	Workstation, Clinical Pharmacist	0	50	0	Located on PICU			
109	Office, Educator	1	80	80	Includes workstation @ 50 SF and 30 SF			
					allowance for storage			
110	Workstation, Transitional Navigator	1	50	50				
111	Workstation, Flex	1	50	50				
112	Workstation, Flex/ChildLife	13	25	325	12 workstations @ 25 SF/ workstation plus			
113	Donation Storage (ChildLife)	5	25	125	manager @ 50 SF required for future staffing; 5 Metro Carts (2 X 5) on unit; 14 carts elsewhere (PICU, basement or remote storage)			
114	Staff Respite Room	1	80	80	3 /			
115	Staff Lactation Room	1	80	80	Handwashing sink and counter			
116	Provider/Staff Lounge/Locker Room	1	450	450				
117	- Table Seating Area	8	25		8 seats @ 25 NSF/seat			
118	- Pantry	1	70		Counter w/sink, Coffee, MW, Refrig (2 door)			
119	- Trash Container	1	5					
120	- Recycle Container	1	5					
121	- Coat Closet	1	20					
122	- Staff Locker Alcove	75	2		50 nurses; 3-tier locker units			
123	Staff Toilets	2	65	130				
124	On-Call Suite:	1	400	400	Provide if space permits			
125	- On-Call Room	3	80		Attending; Verify if additional on-call rooms req'd.  Dr. Milano does not need OC on floor			
126	- On-Call Toilet/Shower Room	2	80		Single occupancy			
127	Subtotal			1,980	3069 gross area			
128								
129 <b>I</b>	nfrastructure							
130	TR Room	1	220	220	Assume one per floor			
131	Electrical Room	2	120	240	Verify size			
132	Subtotal			460	713 gross area			
133								
134 <b>1</b>	Total Net Area			15,395 D	NSF			
135 N	Net to Gross Factor			1.55	1.55			
136 <b>[</b>	Departmental Gross Area (Pediatric M/S)			23,862 D	GSF			

### EDUCATION CONFERENCE CENTER

			Unit		
ı	Room or Space	Qty.	Area	Total	Planning Notes
1 (	Conference/Classroom Center				
2	Lobby Allowance	1	500	500	Size to be evaluated; Includes comfortable
3	Pre-Function/Waiting Area	1	500	500	Comfortable seating
4	Reception/Greeter Desk	1	70	70	Connortable seating
5	Extra Large Dividable Conference Room	1	3,750	3,750	Seating for up to 180 with chairs only; Test count
6	G	150	25	3,730	with various other furniture arrangements 150 seats @ 25 SF each table and chairs
7	<ul> <li>Seats (Tables/Chairs)</li> <li>Large Dividable Conference Room</li> </ul>	2	1,250	2,500	Dividable into two 600 SF classrooms
	_			2,300	
8	- Seats (Tables/Chairs)	50	25	1 200	50 seats @ 25 SF each table and chairs
9	Medium Conference Room	2	600	1,200	20 aasts @ 20 SE par aast
10	- Seats	30	20	600	30 seats @ 20 SF per seat
11	Small Conference Room - Seats	2	300	600	4F costs @ 20 SE per cost
12	- Seals Break-Out Areas	15	20	400	15 seats @ 20 SF per seat
13		4	120	480	To accommodate 4-6 people
14 15	Enclave Room	4	35 400	140	Acoustic privacy; no computer; "Uncomfortable"
15	Learning Education Storage	1	100	100	Training Materials
16	AV Control Room/ IT Server Room	1	200	200	AV equipment in TR room below? Could combine with MCC IDF
17	Catering Staging Room	1	165	165	Locate adjacent to a furniture storage room;
18	- Counter/Handwashing Sink	1	50		
19	- Refrigerator	1	30		Single door reach in
20	- Coffee	1	10		
21	- Mobile Cart Allowance	3	25		
22	Educational Supply Storage Room	1	150	150	Double door access for nursing education supplies. Storage of beds, stretchers, mannequins, pumps and poles, totes, carts
23	Furniture Storage Room	2	400	800	Could be in one room; To be determined.
24	Drinking Fountain	2	5	10	If required per local authority
25	Toilet, Single Occupancy	2	65	130	Verify fixture count with local authority
26	Toilet, Multi-Stall	2	280	560	Male & female multi-stall
27	- Vestibule	1	40		
28	- Fixtures (5 Toilets & Sinks)	1	240		Verify fixture count with local authority
29	Administrative Area	1	485	485	
30	- Workstations	5	50		5 workstations @ 25 SF/workstation; Includes one workstation for growth
31	- Private Office, Director	1	110		-
32	- Huddle Zone	1	100		Small table and chairs (4 @ 25 SF/seat)
33	- Office Equipment Alcove	1	25		, ,
34	Lactation Room	1	80	80	Handwashing sink; counter
35	Subtotal			12,420	15525 gross area
36					

## EDUCATION CONFERENCE CENTER

				Unit		
ı	Room or Space		Qty.	Area	Total	Planning Notes
37 (	Common Support					
38	EVS Room		1	50	50	Mop basin, housekeeping cart, eyewash
39	EVS Paper Supply		1	15	15	
40		Subtotal			65	81 gross are
41						
42 <b>I</b>	nfrastructure					Layout Dependent
43	TR Room		1	220	220	Assume one per floor
44	Electrical Room		1	120	120	Layout Dependent; Verify size
45		Subtotal		_	340	425 gross are
46						
47	Total Net Area				12,825 C	DNSF
48 N	Net to Gross Factor				1.25	
49 <b>I</b>	Departmental Gross Area				16,031 E	OGSF

# EDUCATION LEARNER HUB / LIBRARY, LOUNGES & WORKROOMS

			Unit		
I	Room or Space	Qty.	Area	Total	Planning Notes
1	Medical Education				(Rowan Staff)
2	Medical School Library	1	4,070	4,070	(Rowall Stall)
3	- Lounge Seating	12	4,070 25	4,070	12 seats @ 25 SF/seat; Mix of seating including
3	- Lounge Seating	12	20		lounge seating/tablet arms or pull up tables.
4	- Touchdown Workstations	16	25		Based on 14 current + 2 future workstations @ 25
					SF/workstation
5	- Quiet Touch Down/Study Room	1	650		Size comprable to existing; 16 existing
6	Loorning Lab/Conformed Boom	1	400		workstations Seating for 16; Size comprable to existing;
O	- Learning Lab/Conference Room	'	400		Residents can book; Includes cabinets for
					storage
7	- Small Group Learning Room	2	100		2 small collaboration/learning rooms requested
8	- Study Carrell Room	16	25		
9	- Office: Director	1	110		SF per regulations
10	- Office: Library Faculty	5	110		SF per regulations: 5 Positions anticipated
11	- Office: Multi-Media Designer	1	110		Computer; Large monitor; Guest chairs (up to 4)
12	- Circulation Desk	2	50		
13	- Enclave Room	1	50		For Circulation Team
14	- Book Collection	1	500		Securable; 3,000 volumes; Not all material digital;
15	Storage Closet	1	40		Required for accrediation
15 16	- Storage Closet	1	40 25		Paper and supply storage
17	<ul><li>Office Equipment Alcove</li><li>Pantry</li></ul>	1	25 70		Coffee, microwave, refrigerator
18	•	4	70 25		Conee, microwave, reingerator
19	<ul><li>Table Seating</li><li>Toilet, Single Occupancy</li></ul>	1	25 65		Dedicated to staff
20	- Toilet, Single Occupancy - Toilet, Multi-Stall	0	170		Assume available in close proximity
21	Subtotal	U	170_	4,070	4884 gross area
22	Subtotal			4,070	4004 gross area
23 \$	Shared Learner Lockers, Lounge, Colla	boration S	Spaces		
24	Shared Learner Lockers	1	838	838	1006 gross area
25	- Coat Closet Allowance	2	20		
26	<ul> <li>Lockers (Med, Nursing &amp; Other Learners)</li> </ul>	399	2		225 Med Students + 150 Nursing Students + other learners
27	Shared Learner Pantry/Dining	1	1,260	1,260	1512 gross area
28	- Counter Seating	12	15	1,200	Allowance
29	- Farm Table Seating	24	20		Allowance; 24 seats at farm-style tables
30	- Table Seating	16	25		Allowance; 16 seats at table and chair seating
31	- Pantry	1	140		Refrigerators (including healthy vending) microwaves, sink
32	- Coffee Counter	1	40		Separate from pantry zone
33	- Waste Container	2	5		
34	- Recycling Receptacle	2	5		
35	Shared Learner Collaboration Roo	1	1,200	1,200	1440 gross area
36	- Collaboration Rooms (Small)	3	200		8 seats @ 25 SF/seat
37	- Collaboration Rooms (Large)	2	300		12 seats @ 25 SF/seat
38	Medical Student Workroom	1	650	650	780 gross area
39	- Lounge Seating Area	16	25		Comfortable seating for rest and relaxation
40	- Workstations	10	25		12 workstations @ 25 SF/workstation
41	- Enclave Rooms	0	50		Acoustic privacy

# EDUCATION LEARNER HUB / LIBRARY, LOUNGES & WORKROOMS

			Unit		
F	Room or Space	Qty.	Area	Total	Planning Notes
42	Nursing Student Worksom	1	300	300	260 grand avec
42	Nursing Student Workroom - Lounge Seating Area	1 8	25	300	360 gross area Comfortable seating for rest and relaxation
44	- Workstations	4	25 25		4 workstations @ 25 SF/workstation
45	- Enclave Rooms	0	50		Acoustic privacy
46	Other Student Workroom	1	300	300	360 gross area
47	- Lounge Seating Area	8	25	300	Comfortable seating for rest and relaxation
48	- Workstations	4	25 25		4 workstations @ 25 SF/workstation
49	- Enclave Rooms	0	50		Acoustic privacy
50	Subtotal	U		4,548	5458 gross area
51	Subtotal			4,540	5450 gross area
	Resident Lockers, Workrooms, and I Exi	sting resid	ent lounge	in Pavilior	n to be expanded when Med. Student Lounge
53	OB Resident Lounge/Workroom	1	780	780	936 gross area
54	- Lounge Seating Area	6	25		Comfortable seating for rest and relaxation
55	- Workstations	10	25		10 workstations @ 25 SF/workstation
56	- Enclave Rooms	0	50		Acoustic privacy
57	<ul> <li>Lockers (Residents, Fellows, &amp; Rotators)</li> </ul>	30	2		3-tier locker units; Residents to have lockers on the unit. Verify need for lockers in lounge
58	- Coat Closet	1	20		
59	- Table Seating	8	25		8 seats @ 25 SF/seat; Could be farm table style
60	- Pantry	1	90		Refrigerator, microwave, sink
61	- Coffee Counter	0	40		, ,
62	- Waste Container	1	5		
63	- Recycling Receptacle	1	5		
64	, ,				
65	Pediatric Resident Lounge/Workro	1	904	904	1085 gross area
66	- Lounge Seating Area	8	25		Comfortable seating for rest and relaxation
67	- Workstations	12	25		12 workstations @ 25 SF/workstation
68	- Enclave Rooms	0	50		Acoustic privacy
69	- Lockers (Residents, Fellows, &	42	2		3-tier locker units; Residents to have lockers on
70	Rotators)		00		the unit. Verify need for lockers in lounge
70	- Coat Closet	1	20		0 1 0 05 05/ 1 0 111 5 111 11
71	- Table Seating	8	25		8 seats @ 25 SF/seat; Could be farm table style
72 72	- Pantry - Coffee Counter	1	90		Refrigerator, microwave, sink
73		0	40		
74 75	- Waste Container	1 1	5 5		
75 76	- Recycling Receptacle	1	9		
70 77	Psychology Trainee Lounge/Work	1	729	729	875 gross area
77 78	- Lounge / Seating Area	4	729 25	123	Comfortable seating for rest and relaxation
79	- Workstations - Trainees	15	25		25 trainees on site; Staff rotate to all units; come
80	- Enclave Rooms	0	50		here to document
81	- Coat Closet	1	20		
82	- Lockers	27	2		3-tier units
83	- Table Seating	4	25		o i.e. simo
84	- Pantry	1	70		MW, sink, refrigerator, coffee and counter space
85	- Coffee Counter	0	40		, ching ration, control and counter space
86	- Waste Container	1	5		

# EDUCATION LEARNER HUB / LIBRARY, LOUNGES & WORKROOMS

			Unit		
F	Room or Space	Qty.	Area	Total	Planning Notes
0.7	De suelle e De controle	4	_		
87 88	- Recycling Receptacle Subtotal	1	5	2,413	2896 gross area
89	Subtotai			2,413	2090 gross area
	Common Support				Layout Dependent
91	Toilet; Single Occupancy	2	65	130	Layout Dependent
92	Toilet; Multi Stall	2	280	560	Layout Dependent; Includes 5 stalls and vestibule
93	Staff Respite Room	0	80	0	
94	Staff Lactation Room	1	80	80	Assumes available on floor
95	Healthy "Smart Refrigerator"	2	25	50	Healthy options/badge access use; Single door
96	EVS Room	1	50	50	Mop Receptor; Chemical Dispensing; Mop Rack
97	EVS Paper Supplies	1	15	15	
98	Subtotal			885	1062 gross area
99					
100 <b>I</b>	nfrastructure				Layout Dependent
101	TR Room	1	220	220	Assume one per floor
102	Electrical Room	1	120	120	Layout Dependent; Verify size
103	Subtotal		_	340	408 gross area
104					
105	Total Net Area			9,843 E	NSF
106 N	Net to Gross Factor			1.20	
107 <b>[</b>	Departmental Gross Area			11,812 🗅	OGSF

STAFF SUPPORT ON-CALL ROOMS

				Unit		
F	Room or Space		Qty.	Area	Total	Planning Notes
1	Lounge Space		0	0	0	Varify if an anii avita will have a namente
2	On-Call Lounge		U	U	0	Verify if on-call suite will have a separate lounge and kitchenette area; seats @ 25 SF each
3	- Lounge / Seating Area		0	20		seats @ 20 SF each
4	- Dictation / Computer Workstation	s	0	40		
5	- Pantry		0	40		
6 7		Subtotal			0	0 gross area
8	On-Call Hotel Tower A Long-Terr	n				
9	On-Call Room (Resident)		16	80	1,280	
10	On-Call Touchdown Spaces		0	30	0	
11	On-Call Toilet / Shower		4	80	320	Assume 1 toilet/shower for 4 on-call rooms
12 13		Subtotal			1,600	2080 gross area
14	On-Call Tower A Interim					Future Towers B/C Location
15	On-Call Room (Resident)		0	80	0	
16	On-Call Room (Fellow)		0	80	0	
17	On-Call Room (Attending)		0	80	0	
18	On-Call Room (Med Students)		0	80	0	
19	On-Call Touchdown Spaces		0	30	0	
20	On-Call Toilet / Shower		0	80	0	
21		Subtotal		_	0	0 gross area
22						
23 (	Common Support					Layout Dependent
24	EVS Room		0	50	0	Mop Receptor; Chemical Dispensing; Mop Rack
25	EVS Paper Supplies		0	15	0	
26 27		Subtotal		_	0	0 gross area
_	nfrastructure					Layout Dependent
29	TR Room		0	220	0	Assume one per floor
30	Electrical Room		0	120	0	Layout Dependent; Verify size
31		Subtotal	U	120	<u>0</u>	0 gross area
32		Cabiolai			U	o gross area
_	Total Net Area				1,600 🗅	NSF
	Net to Gross Factor				1.30	,,,,,,,,,,,,,,,,,,,,,,,,,,,,,,,,,,,,,,,
	Departmental Gross Area				2,080 D	OGSE

# ADMINISTRATION MEDICAL COMMAND CENTER

			Unit		
1	Room or Space	Qty.	Area	Total	Planning Notes
	Medical Command Center				
2	Leadership Hub Workstation	6	25	150	Office with 6 workstations @ 25 SF/station; Flex use by county if there is an emergency
3	Leadership Hub Workstation	3	50	150	Office with 3 workstations @ 50 SF/station; Bob, Phil + flex/county
4	Operations Center/MCC (34 positions)	34	40	1,360	Current room is 1,300 SF. 34 workstations (assume 40 SF / station); each station has a computer and phone
5	Break Out Space	1	100	100	Allowance
6	Conference Room	1	400	400	16 seats @ 25 SF / seat
7	Dedicated Offices	0	110	0	Not required by county. Will use flex workstation
8	Pantry	1	80	80	
9	- Pantry	1	70		Includes space for sink w/ counter, microwave, refrigerator
10	- Trash Container	1	5		
11	- Recycle Container	1	5		
12	- Table Seating	0	25		Not required
13	Office Equipment Alcove	1	25	25	
14	Storage Room	1	150	150	Storage: office supply, chemical packs 2 carts
15	IDF Room	1	100	100	Verify required equipment and size; 3-Racks: Similar to current IDF. Could combine with conference center IDF.
16	Toilet; Single Occupancy	0	65	0	Not required if public toilets nearby
17	Subtotal			2,515	3270 gross area
18	0				Lavarit Danier danie
20	Common Support EVS Room	0	50	0	Layout Dependent  Mop Receptor; Chemical Dispensing; Mop Rack
21		0	50 15		wop Receptor, Chemical Dispensing, wop Rack
21	EVS Paper Supplies Subtotal	U	15_	<u>0</u>	0 gross area
23	Subtotai			U	o gross area
24	Infrastructure				Layout Dependent
25	TR Room	0	220	0	Assume one per floor
26	Electrical Room	1	120	120	Layout Dependent; Verify size
27	Subtotal			120	156 gross area
28					
29	Total Net Area			2,635 D	DNSF
30	Net to Gross Factor			1.30	
31	Departmental Gross Area			3,426 D	OGSF

# ADMINISTRATION NURSING LOGISTICS

			Unit		
F	Room or Space	Qty.	Area	Total	Planning Notes
1 N	Nursing Logistics Administrative Suite				Nursing logistics needs access to all Towers
2	Waiting Area	2	20	40	Two seats @ 20 SF/seat
3	Workstation, Staffing	3	50	150	3 workstations @ 50 SF/workstation; Provide monitor for visual display of assignments.
4	Coat Closet	1	20	20	
5	Workstations, C.O.D.S	4	50	200	Bed Management, Staffing & Throughput: 1 Future; Ability to talk to each other. 3 "L" workstations @ 50 SF/workstation (open) with space for a chair per CUH standards
6	COD Huddle Zone/Table and Chairs	8	25	200	Seating for 8 @ 25 SF/seat
7	Touchdown Workstations	3	25	75	3 workstations @ 25 SF/workstation for Medical Director, new hires, and ad hoc uses; Medical Director touchdown should be near C.O.D.s
8	Workstation, EVS Dispatch	1	50	50	Acoustical privacy needed
9	Workstation, Transport Dispatch	1	50	50	Acoustical privacy needed
10	Workstations, Telesitters	5	50	250	5 workstations @ 50 SF/workstation
11	Telesitting Storage Room	8	10	80	Assumes 8 "poles" @ 10 SF each
12	Telemetry Central Monitoring	1	520	520	
13	- Workstations	7	50		9 monitors per workstation
14	- Telepack Storage	1	25		Specific storage configuration for telepacks
15	- Work Table	1	80		
16	- Dedicated IT Closet	1	65		
17	Shared Lounge- Telemetry and Telesitting	1	392	392	Accessible to telesitting and central monitoring
18	- Table Seating	4	25		4 seats @ 25 SF/seat
19	- Pantry	1	70		Counter/sink, MW, coffee, refrigerator (2 door)
20	- Trash Container	1	5		
21	- Recycle Container	1	5		
22	- Cooper PC/Work Area	1	25		1 workstation @ 25 SF/workstation
23	- Coat Closet	1	20		
24	- Lockers	51	2		3-tier units
25	- Dedicated Toilet; Single Occupancy	1	65		
26	Shared Clerical Workroom	1	100	100	
27	- Office Equipment Alcove	1	25		
28	- File Storage and Supplies	5	15		Five file cabinets
29	Lockers	426	2	852	426 lockers @ 3-tier locker units; 400-450 team members total
30	Coat Closet	1	50	50	0 11 11 1 1 1 2 2 2 2 2 2 2 2 2 2 2 2 2
31 32	Lounge - Pantry	1 1	500 90	500	Consider vending or micromarket? Staff here 24/7 Refrigerators (3); 1 with freezer, coffee, 2
33	Healthy "Smart Refrigerator"	2	25	50	microwaves Allowance for foor; Healthy options/badge access use; Single door
34	- Table Seating	16	25		Seating for 16 @ 25 SF/seat
35	- Trash Container	1	5		<b>3</b>
36	- Recycle Container	1	5		
37	Staff Toilet; Single Occupancy	2	65	130	
38	Staff Respite Room	1	80	80	For Floor
39	Staff Lactation Room	1	80	80	For Floor
40	Storage Room	1	40	40	
41	Subtotal		_	3,909	5082 gross area
42				-	•

#### ADMINISTRATION NURSING LOGISTICS

			Unit		
F	Room or Space	Qty.	Area	Total	Planning Notes
43 <b>I</b>	Nursing Logistics Management				
44	Office, Director of Operations	2	110	220	
45	Workstation, Manager of Operations	1	80	80	Similar size to Transitional Care Manager
46	Workstation, Supervisors	2	50	100	Operations and Cardiac Monitoring; 2 workstations @ 50 SF/workstation
47	Subtotal			400	520 gross area
48					
49					
50 (	Common Support				Layout Dependent
51	EVS Room	1	50	50	Mop Receptor; Chemical Dispensing; Mop Rack
52	EVS Paper Supplies	1	15	15	
53	Subtotal			65	85 gross area
54					
55 <b>I</b>	nfrastructure				Layout Dependent
56	TR Room	0	220	0	Assume one per floor
57	Electrical Room	0	120	0	Layout Dependent; Verify size
58	Subtotal			0	0 gross area
59					
60	Total Net Area			4,374 D	DNSF
61 N	Net to Gross Factor			1.30	
62 <u>I</u>	Departmental Gross Area			1,348 D	OGSF

#### ADMINISTRATION TRANSITIONAL CARE & NURSING EDUCATION

			Unit		
F	Room or Space	Qty.	Area	Total	Planning Notes
1 /	Admin Team				
2	Waiting	2	20	40	2 seats @ 20 SF/seat
3	Coat Closet	1	20	20	
4	Office Equipment Alcove	1	25	25	
5	Clerical Supply Storage	1	20	20	
6	Workstation, Admin. Coordinators	5	50	250	5 workstations @ 50 SF/workstation
7	Home Health/DME Storage	1	110	110	
8	- Workstation	1	50		1 workstation @ 50 SF/workstation
9	- Equipment Storage	1	60		3 in 1 commodes, walkers, oxygen
10	Office, AVP for Clinical Review	1	110	110	
11	Subtotal			575	
12					748 gross area
13 (	Clinical Review Team				
14	Workstation, Nurse (Utilization Review)	12	50	600	12 workstations @ 50 SF/workstation
15	Workstation, Appeals Coordinator	2	50	100	2 workstations @ 50 SF/workstation
16	Office, Director of Clinical Review	1	110	110	
17	Office, Medical Director	1	110	110	
18	Workstation, Physician Advisors	6	50	300	6 workstations requested @ 50 SF/workstation
19	Subtotal			1,220	1586 gross area
20					
21 1	Fransitional Care Team				20 Trans. Nav. could be here or elsewhere
22	Workstation, Transitional Case Manager	20	50	1,000	19 workstations + new hire: Require temporary home in Tower A until they can be located with their clinical department
23	Workstation, Transitional Navigator Tech	3	50	150	3 workstations @ 50 SF/workstation
24	Workstation, Per Diem	10	25	250	Assume 10 touchdown stations @ 25 SF
25	Workstation, Manager of Transitional Care	1	80	80	Similar size to Bed Manager in Nursing Logistics
26	Workstation, Lead of Transitional Care	1	80	80	1 workstation @ 80 SF/workstation
27	Workstation, Supervisor	1	50	50	1 workstation @ 50 SF/workstation
28	Office, Director of Transitional Care	1	110	110	_
29	Subtotal			1,720	2236 gross area
30					_
31 <b>I</b>	Nursing Educators				Temporary Home
32	Workstation, Admin	1	50	50	1 workstation @ 50 SF/workstation
33	Workstation, PACU Educator	1	50	50	1 workstation @ 50 SF/workstation; In future
					locate in surgical platform
34	Workstation, Lead Educator	1	50	50	1 workstation @ 50 SF/workstation; Student
0.5	Westerfation Dev Disease	0	0.5	7.5	onboarding; Proctors make up tests
35	Workstation, Per Diem	3	25	75 05	3 workstations @ 25 SF/workstation;
36	Office Equipment Alcove	1	25	25	Potential to share with admin
37	Subtotal			250	325 gross area
38	F 0				
	Feam Support	4	25	100	Section for A @ 25 SE/coats Wall based computer
40	Huddle Zone/Table and Chairs	4	25	100	Seating for 4 @ 25 SF/seat; Wall based computer for discipline education training; Able to be scheduled
41	Lounge	1	280	280	
42	- Table Seating	8	25		Assumes 8 seats @ 25 NSF/seat
43	- Pantry	1	70		Includes space for sink w/ counter, coffee,
44	- Trash Container	1	5		microwave, refrigerator (2 door)

#### ADMINISTRATION TRANSITIONAL CARE & NURSING EDUCATION

				Unit		
F	Room or Space		Qty.	Area	Total	Planning Notes
45				_		
45	- Recycle Container		1	5		
46	Staff Toilet		0	65	0	Assume convienently located on floor
47		Subtotal			280	364 gross area
48						
49 (	Common Support					Layout Dependent
50	EVS Room		0	50	0	Mop Receptor; Chemical Dispensing; Mop Rack
51	EVS Paper Supplies		0	15	0	
52		Subtotal		_	0	0 gross area
53						· ·
54 <b>I</b>	nfrastructure					Layout Dependent
55	TR Room		0	220	0	Assume one per floor
56	Electrical Room		0	120	0	Layout Dependent; Verify size
57		Subtotal		_	0	0 gross area
58						•
59 <b>1</b>	Total Net Area				4,045 D	DNSF
60 1	Net to Gross Factor				1.30	
61 <b>[</b>	Departmental Gross Area				5,259 D	OGSF

# BUILDING SUPPORT EVS & TRANSPORT

	2	04	Unit	Total	Diameira Notes
ľ	Room or Space	Qty.	Area	Total	Planning Notes
1 <b>E</b>	Environmental Services				
2	Shift Huddle Zone	0	200	0	Assume can occur in hall; locate wider area for
					huddles. +/- 60 EVS team members
3	Office Equipment Alcove	1	25	25	Copy machine, fax, printers, scanner, shredder
4	Tower A Housekeeping Equipment Room	1	1,500	1,500	Central location for carts, polishers, etc., Larger than existing. Supports Tower A and Roberts. Perimeter outlets. Water outlet (for 1 dispenser).
5	Clean Linen Holding Room	0	1,000	0	Linen Manager located here. Requires connection to Loading Dock; Verify location for exchange cart assembly
6	Soiled Linen Holding Room	0	1,000	0	Requires connection to Loading Dock
7	Paper/Supply Storage	1	1,500	1,500	Larger than existing????Ideally central location
					for all Towers; Consider high density storage? Evaluate low unit of measure model when loading dock location determined
8	Chemical Storage Room	1	200	200	Currently use "Defender" tablet which dissolves;
9	Dispenser Storage	0	200	0	Stored in warehouse; Installed by Maintenance & Materials Management
10	Trash Room / Chute Collection	1	80	80	
11	Soiled Linen Chute Collection	1	80	80	
12					
	EVS Administrative	40		500	40 1 4 5 0 50 054 1 4 5 5 5 5
14	Manager Workstation	10	50	500	10 workstations @ 50 SF/workstation; Training, Day Shift (3), 2nd Shift (3), 3rd Shift (1), Outbuilding, Flex
15	Office, Director, Assistant Director	2	110	220	1 Director, 1 Assistant Director: Cnfirm work area requirements
16	Workstation, Operator	1	50	50	1 workstation @ 50 SF/workstation; Dispatcher
17	Workstation, Supervisor	2	50	100	located in Nursing Logistics 2 workstations @ 50 SF/workstation; 2nd Shift and Outbuilding
18	Workstation, Other	3	50	150	3 workstations @ 50 SF/workstation; Lead, Admin & HR Rep
19	iPad Charging Stations	1	10	10	Assumes charging cabinet; Verify need
20	Office Equipment Alcove	1	25	25	Copy machine, fax, printers, scanner, shredder
21	Subtotal			4,440	5550 gross area
22	Detient Tueneneut	Canala	las saade s		we are fau FVC staff training. Her Kelleman ament
23 <b>F</b> 24	Patient Transport Transporter Waiting/Huddle Area	O	er mock u 20	ip patient i	room for EVS staff training - Use Kelleman empty Create zone / widening of corridor
25	Huddle/Training Space	5	25 25	125	Staff training, powerpoint, etc. Ideal if possible
26	Transport Equipment Area:	1	405	405	Assumes bed & transport equipment
20	папэроп Ечшртетт дтеа.	1	400	400	decentralized; Size similar to existing
27	- Specialty Transport Equipment	1	50		Allowance
28	- Stretcher	1	25		Assumes additional alcoves on clinical units
29	- Wheelchairs - Standard	4	15		Assumes additional alcoves on clinical units
30	- Wheelchairs - Bariatric	2	30		Assumes additional alcoves on clinical units
31	- Allowance - Equipment Cleaning Washer	1	200		Stretcher/Wheelchair deep cleaning machine desirable. Equipment washer (Hub Scrub for wheelchairs)

### **BUILDING SUPPORT EVS & TRANSPORT**

	2	04	Unit	T.4.1	Planetas Natas
	Room or Space	Qty.	Area	Total	Planning Notes
32	- Handwashing Sink	1	10		
33	randrasimiy siin	•	, 0		
34 -	Fransport Administrative				
35	Workstation, Dispatch	0	50	0	Dispatcher works in Nursing Logistics
36	Office, Director, Assistant Director	2	110	220	
37	Workstation, Manager, Supervisor	1	150	150	Shared office with 3 workstations @ 50 SF
38	iPad Charging Stations	1	10	10	Assumes charging cabinet; verify need
39	Office Equipment Alcove	1	25_	25	
40	Subtot	tal		935	1169 gross area
41					
42 \$	Staff Support				
43	Staff Lounge:	1	1,030	1,030	
44	- Table Seating	25	25	·	Seating for 25 @ 25 SF/seat; Variety of seating options
45	- TV	1	5		·
46	- Pantry	1	90		2 Refrigerators, 4 microwaves; coffee
47	- Healthy "Smart Refrigerator"	2	25		Healthy options/badge access use; Single door
48	- Trash Container	1	5		
49	- Recycle Container	1	5		
50	- Computer Workstation	10	25		Assumes 10 workstations @ 25 SF each
51	Staff Lockers / Changing	1	1,330	1,330	
52	- Lockers	400	2		3-tier units; EVS 300, Transport 80 lockers
53	- Coat Closet	2	20		
54	- Toilet / Shower Room; Single Occupant	cy 1	80		
55	- Toilet, Multi Stall	2	170		Male and Female; 3 toilets/sinks each
56	- Changing Room	2	35		Desirable
57	Staff Respite Room	1	80	80	
58	Lactation Room	1	80_	80	
59 60	Subtot	al		2,520	63000 gross area
_	Common Support				Layout Dependent
62	EVS Room	1	50	50	Mop basin, housekeeping cart
63	EVS Paper Supply	1	15	15	
64	Subtot	al	_	65	81 gross area
65					•
_	nfrastructure				Layout Dependent
67	TR Room	0	220	0	Assume one per floor
68	Electrical Room	1	120	120	Layout Dependent; Verify size
69	Subtot	al	_	120	150 gross area
70 71	Fotal Net Area			8,080 [	DNSF
	Net to Gross Factor			1.25	
	Departmental Gross Area			10,100 E	OGSF

**BUILDING SUPPORT EVS & TRANSPORT** 

		Unit		
Room or Space	Qty.	Area	Total	Planning Notes

#### BUILDING SUPPORT MAINTENANCE

			Unit		
F	Room or Space	Qty.	Area	Total	Planning Notes
1 9	Shop Area				Maximize storage based on available height
2	Energy Management Command Center	0	150	0	
3	Pneumatic Tube Blower Room	1	500	500	Verify need / required size with SwissLog. (Kelleman is 490 SF). Additional blower likely for Towers B/C
4	Shop - HVAC/Refrigeration	1	1,020	1,020	
5	- Workbench, HVAC/Refrigeration	3	50		Includes preventative maintenance
6	- Workbench, Plumbing	1	50		
7	- Storage Spot Coolers	0	500		Spot coolers to be stored at remote location
8	- Storage	1	700		Currently have 1,100 SF (plumbing and HVAC combined).
9	- Belt Storage - Wall Based Belt Storage	1	120		Wall racks for belts;
10	- Filter Storage	0	600		Assume 1 set stored in mechanical room and the reminder in remote location
11	Cart Storage Parking	7	15	105	Allowance for 7 HVAC and Plumbing Carts
12	iPad Charging Stations	1	10	10	Assumes charging cabinet; verify need
13	Shop - Carpentry	1	1,450	1,450	
14	- Workbench	2	50		Shared; 7 Carpenters
15	- Storage	1	650		
16	- Open Work Area	1	700		Door work; Table saws plus work area
17	Cart Storage Parking	7	15	105	Allowance for 7 carpentry carts
18	Shop - Locksmith	1	400	400	
19	- Workbench	2	50		2 Locksmiths
20	- Storage	1	300		Key machines, lock boxes
21	Shop - Welding	0	300	0	Not required
22	Shop - Paint	1	570	570	
23	- Storage	1	500		
24	- Mixing	1	70		Provide proper ventilation
25	Cart Storage Parking	15	15	225	Allowance for 15 Mechanics carts
26	Storage Room - Attic Stock	0	1,000	0	Pallet based; Ceiling tiles, light fixtures, flooring; Total SF at remote location to be larger
27	Electrical Storage/Work Room	1	650	650	Includes Workbench for Electrician and ?
28	Cart Storage Parking - Electricians	3	15	45	Electricians carts
29	Storage - Fire Extinguishers	0	150	0	Storage for failed fire extinguishers remote location if required
30	ICRA Storage Room - Clean	0	700	0	ICRA supplies & carts, HEPA filters, plastics, wall barriers, carts, air scrubbers (some at warehouse)
31	Childlife Storage	0	25_	5 000	14 Carts @ 2 X 5. Assume in PICU
32	Subtotal			5,080	6096 gross area
33	Administrative & Stoff Suggest				Lockers & Louingo shared among aupmort
35	Administrative & Staff Support	10	50	500	Lockers & Lounge shared among support 10 workstations @ 50 SF/workstation; 5 Building
35	Workstation, Supervisor	10	50	500	upervisor, Johnson Control, Hotel, 2 Assistants, 2 Trade, 1 Compliance
36	Workstation, Chief Engineer	1	50	50	1 workstation @ 50 SF/workstation
37	Workstation, Flex/Vendor	2	50	100	2 workstations @ 50 SF/workstation
38	Office, Private Office	2	110	220	Director, Assistant Director
39	Office Equipment Alcove	1	25	25	
40	File Area (Hard-Copy Record Storage)	2	15	30	Allowance
41	Conference Room	1	330	330	
42	- Table/Chairs	12	25		12 seats @ 25 SF/Seat
43	- Inspection Report Storage	3	10		

### BUILDING SUPPORT MAINTENANCE

				Unit		
F	Room or Space		Qty.	Area	Total	Planning Notes
44	Tailet Single Occupancy		1	65	65	Layout Dependent
45	Toilet, Single Occupancy	Subtotal	1	05_	1,320	1584 gross area
46		Subtotal			1,320	1004 gross area
	Staff Support					Shared Between Maintenance
	ин Саррон					
48	Staff Lounge:		1	655	655	
49	- Table Seating Area		20	25		Crossover/shift change up to 20 people @ 25
	T1 (		_	_		SF/seat
50	- TV		1	5		O.D. friends Aminous Maria
51	- Pantry		1	90		2 Refrigerators, 4 microwaves; coffee
52	- Healthy "Smart Refrigerator"		2	25		Healthy options/badge access use; Single door
53	- Trash Container		1	5		
54 55	- Recycle Container	4-4:	1	5	Ε0.	4 weekstation @ 50 CF
55 50	Pneumatic Tube Computer Works	station	1 1	50 450	50	1 workstation @ 50 SF
56	Resource Area		· ·	150	150	In Break Room
57 50	- Computer Workstation		6	25	0.40	6 workstations @ 25 SF/workstation
58	Staff Lockers / Changing		1	246	246	O tion to also more
59	- Lockers		48	2		3-tier locker units
60	- Coat Closet		1	20		
61	- Toilet / Shower Room		0	80 65		
62 63	- Toilet, Single Occupancy Lactation Room		2 0	80	0	Available in EVS
64			0	80 80	0	Available in EVS
65	Staff Respite Room	Subtotal	U	80	1,101	1321 gross area
66		Subiolai			1,101	1321 gross area
	Common Support					Layout Dependent
68	EVS Room		1	50	50	Mop basin, housekeeping cart, Verify eyewash
69	EVS Paper Supply		1	15	15	7 7 7 7 7 7 7 7 7 7 7 7 7 7 7 7 7 7 7 7
70		Subtotal			65	78 gross area
71						
72 <b>I</b>	nfrastructure					Layout Dependent
73	TR Room		0	220	0	Assume one per floor
74	Electrical Room		0	120	0	Layout Dependent; Verify size
75		Subtotal			0	0 gross area
76						
77	otal Net Area				7,566 D	DNSF
78 N	let to Gross Factor				1.20	
79 <u>I</u>	Departmental Gross Area				9,079 D	OGSF

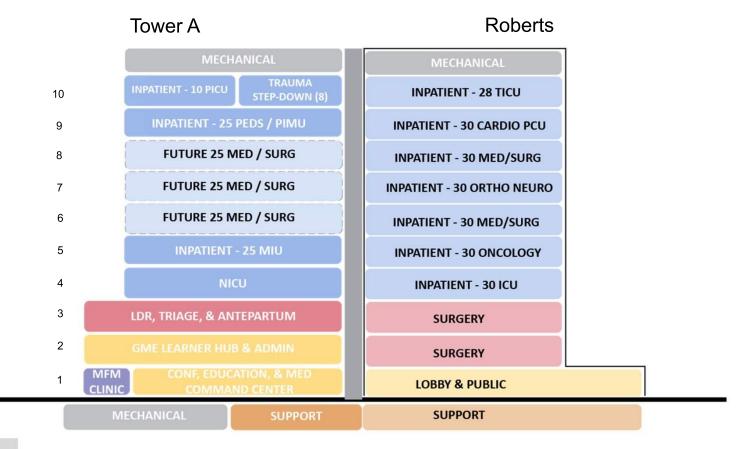
#### Preliminary: July 2023

# DRAFT BUILDING SUPPORT HOLDER - REMOTE STORAGE, LOADING DOCK & RECEIVING

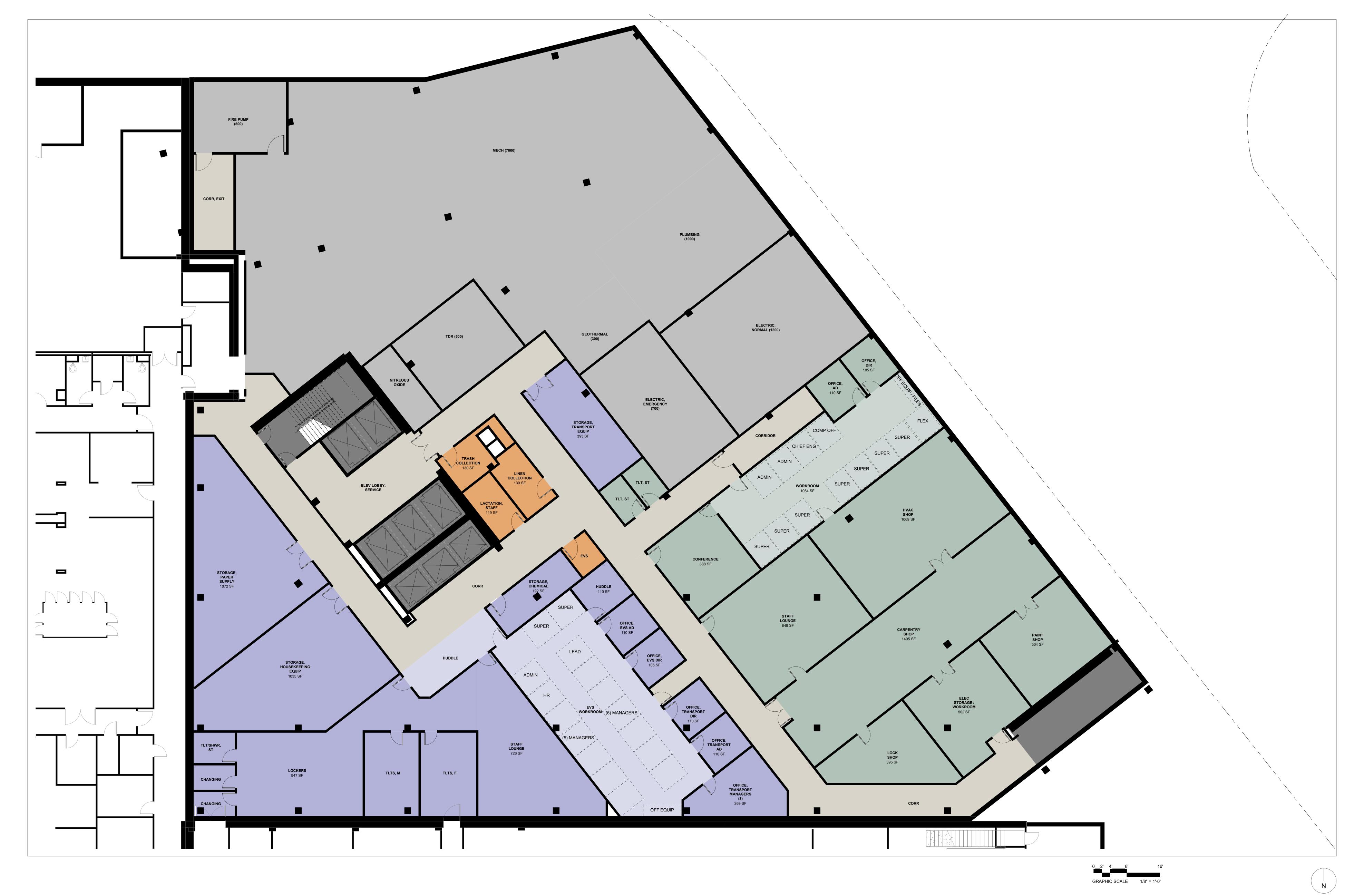
1 6	Potential Remote Storage Opportunities				Kelleman Basement?
2	Filter Storage	1	600	600	Assume 1 set stored in mechanical room
_	Storage Spot Coolers	1	500	500	Spot coolers remote
3	Storage Room - Attic Stock	1	1,000	1,000	Pallet based; Ceiling tiles, light fixtures, flooring;
Ü	Storago Noom 7ttilo Stock		1,000	1,000	Additional attic stock at warehouse
4	ICRA Storage Room - Clean	1	700	700	ICRA supplies & carts, HEPA filters, plastics, wall
					barriers, carts, air scrubbers (some at
5	Storage - Fire Extinguishers	1	150	150	Storage for failed fire extinguishers
5	Childlife Storage	0	350	0	14 carts @ 2'X5'; Could be on PICU floor or in
6	Subtotal		_	2,950	Basement 3688 gross area
7	Subtotal			2,950	3000 gross area
	Receiving Dock (Internal)				Location To Be Determined
9	Receiving / Breakdown Area:	0	555	0	
10	- Staging Area	2	120		Allowance, verify functional & space requirements
11	- Workstations, Dispatch	2	50		
12	- Workstation, Flex	1	50		
13	- Office Equipment Alcove	1	50		Floor copy machine, fax, printers, scanner,
14	- Scale	1	15		
15	- Cart Staging / Storage	4	25		4 carts @ 25 SF each
16	- Battery Charging Area	0	80		
17	Mail Processing	0	400	0	Verify functional & space requirements
18	Mail Vendor Pickup (UPS, etc.)	0	60	0	Verify functional & space requirements
19	Wash Room	0	65	0	Verify if located in a room or outside near the
					dock; If a room, provide proper drainage and be
20	Supply Storage Closet	0	35	0	secured; High pressure water.  Detergent & chemical supply storage to support
20	Supply Storage Closet	U	33	U	Wash Room
21	Bio Hazardous Waste Storage Room	0	200	0	Refrigerated; Assume 2' x 2' waste receptacles,
	•				stacked two high; boxes @ 4 NSF each;
					Minimum SF allow 80 NSF
22	Hazardous Waste Storage Room	0	100	0	Minimum SF allow 80 NSF
23	Recycle Holding Area	0	200	0	
24	Staff Toilet	0	65	0	Accessible to delivery personnel and support staff
25	Dock Functions (Per Existing Plan)	0	425_	0	Courier, Office, Unlabeled Room
26	Subtotal			0	0 gross area
27					
28					
	Materials Management / General Building	0	0		AlA minimum requirements 20 CF nor had CF
30	General Store Room	0	0	0	AIA minimum requirement: 20 SF per bed; SF may be located on or off site; If Just-in-time
					delivery, then less on-site storage will be needed;
					Verify Materials Management distribution system
					to determine space needs
31	- General Stores (Boxed Supplies)	0	150		Storage for boxed supplies; Located near
					Receiving / Breakdown area; Verify functional &
0.0	0 10	_	000		space requirements
32	- General Stores (Loose / Processed	0	300		Storage for unboxed supplies to be distributed to
	Supplies)				nursing units and ancillary services; Ideal location: contiguous & connected to General
					Stores and Central Sterile Services; Verify
					functional & space requirements
					• •

33	New Equipment Holding Area	0	400	0	Secure location for staging of new furniture & equipment; Verify functional & space requirements		
34	Compressed Medical Gas Storage Room	0	300	0	Concrete block construction E cylinders H cylinders		
35	Disaster Preparedness Storage Room	0	0	0			
36	Bed Storage Room	0	45	0	Verify functional & space requirements; Verify location: EVS or Materials Management; For storage of specialty & extra patient beds; beds @ 45 SF each		
37	Subtotal			0	0 gross area		
38							
	Receiving Dock (External)						
40	Loading Dock Parking Bay - Large Vehicles:		0				
41	- Supply / Linen Bay (Tractor Trailers)		720		12' x 60'		
42	- Nutrition Bay		720		12' x 60'		
43	- Dock Apron with Levelers		240		Allow 240 SF per receiving bay or dock; 12' x 20'		
44	Loading Dock Parking Bay - Small Vehicles:		0	0	7 mon 2 to or por rocciving bay or abon, 12 x 20		
	Todaming Doom ramming Day Times Tollings		ū				
45	- Supply Bay (Vans)		240		12' x 20'		
46	- Supply Bay (Bobtail, Panel Trucks)		480		12' x 40'		
47	- Dock Apron with Levelers		240		Allow 240 SF per receiving bay or dock; 12' x 20'		
48	Compactor / Dumpster Bay:		0	0			
49	- Trash Compactor		480		12' x 40'		
50	- Cardboard Compactor		480		12' x 40'		
51	- Dock Apron		240		Allow 240 SF per receiving bay or dock; 12' x 20'		
52	Subtotal			0	0 gross area		
53							
	Common Support				Layout Dependent		
55	EVS Room	1	50	50	Mop basin, housekeeping cart		
56	EVS Paper Supply	1	15	15	04		
57 58	Subtotal			65	81 gross area		
_	nfrastructure				Layout Dependent		
60	TR Room	0	220	0	Assume one per floor		
61	Electrical Room	1	120	120	Layout Dependent; Verify size		
62	Subtotal			120	150 gross area		
63					<b>g uu</b>		
64 <b>T</b>	Total Net Area	3,135 D	NSF				
65 Net to Gross Factor			1.00				
66 Departmental Gross Area 3,135 DGSF							

#### Tower A - Stacking Diagram









ARRAY ARCHITECTS

BASEMENT





LEVEL 01

1 COOPER PLAZA, CAMDEN, NJ 08103 | 25695 | 05/04/23





ARRAY ARCHITECTS





LEVEL 03

1 COOPER PLAZA, CAMDEN, NJ 08103 | 25695 | 08/31/23



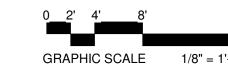


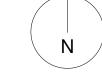


LEVEL 05

1 COOPER PLAZA, CAMDEN, NJ 08103 | 25695 | 08/31/23







LEVEL 07





LEVEL 09

1 COOPER PLAZA, CAMDEN, NJ 08103 | 25695 | 07/28/23



